

Fall 2014 Newsletter



AHPA PRESIDENTIAL MESSAGE - FALL 2014

Hosting The Western Canada Classic and the Canadian Horseshoe Pitching Championships, all in the same week? All in the same venue? Some would say we were crazy, but I knew that the membership of the Alberta Horseshoe Pitchers Association could pull it off and you did. With everyone pulling together and helping where necessary, and making sure that any problems were little ones and they didn't last long, it made it appear that we knew what we were doing and we were doing it very well. As the front man and the most visible (please keep the fat jokes to a minimum, I'm starting to get sensitive) I was the one getting many of the compliments and accolades, but I never failed to state that without the help of all the people you saw doing all the work none of this would have happened as smoothly as it did. As far as the venue was concerned, the Calgary Horseshoe Club outdid themselves with the many changes and improvements that made it a pleasure to play there. The membership of the Calgary club comprised the bulk of the volunteers and without their dedication and hard work it would have been impossible to host these two events so successfully. There isn't enough space here to individually thank everyone that did the many necessary jobs and functions and it isn't possible for me to express the gratitude and joy it gave me to have so many working so hard to make sure that these events were successful, but you all know who you were and what you did and, hopefully, sometime, either during or after, I was able to get to you and express my thanks. If I didn't, and with all the stuff that was going on I wouldn't be surprised (just disappointed in my own failing), please accept this as my deepest thanks and admiration for a job well done.

And just think we get to do this again in 6 years.

Mike Holley President AHPA ONE WAY TO STOP A RUNAWAY

HORSE IS TO BET ON HIM.

Alberta Horseshoe Pitchers Association Minutes of Annual General Meeting-Innisfail Legion October 4, 2014

In Attendance: Pearl Boettger, Hazel Heistad, Margie & Gordon Befus, Marg & Grahn, Noel Peterson, Erna Dreger, Elaine & Clarence Sanderman, Linda Skiehar, Esther Hoerle, Doreen & Alan Peers, Ivan Crerar, Wies Valckx, Alice Schmidt, Egon Sandau, Tony Veldkamp, Darlene Lynde, Lorraine Vivian, Cindy & Harry Ekkel, Hilda & Allan Laarz, Winnona & David Kilbourn, Myrna Kissick, Mary & Mike Holley, Dianne & Jim Beck, Jane Cordingley, Carol Casper, Barb Miller, June & Paul Norvila, Jackie & Lyle Olmstead, Kay Born, Donald Cookson, Gail & Terry Steinke,

- 1. Meeting Called To Order at 10:45am by Mike Holley
- 2. Welcomed Members and guests.
- 3. Moment of silence was given for departed members
- 4. Executive were introduced
- 5. Items Added to Agenda under New Business.
- 6. Business arising from 2013 Minutes as distributed in 2013 Fall Newsletter Barb Miller:
 - 2015 55 Plus Provincials to be in Strathmore from July 15-18. They have already dropped horseshoes from their Canadians and will drop them from Provincials if attendance does not improve next year.
 - More than 1 Pacer in a group in Tournaments was clarified.
 - Motion to approve by Darlene Lynde, 2nd by Linda Skiehar. Carried

7. Presentation of Treasurer's Report:

- Many travel claims were received after yearend, and therefore were not reflected in the report.
- 2 years of bursaries were paid in 2013/2014 so that students would receive funding prior to the start of school this fall.
- Motion to approve by Carol Casper, 2nd by David Kilbourn. Carried.

8. Budget discussions for 2014/2015:

- Discussed travel, grants and raffles. Expense claims to be completed fully and forwarded to Mary Holley within one week after travel completed.
- In 2015, Gaming will only pay for Worlds and Canadians travel while person is playing. Flight is questionable at this time. Payment should not be expected in order to travel.
- Motion by Egon Sandau to hold all in province expense claims until July 31 and pay out portion only 2nd by Jane Cordingley. Carried.
- Cheques should be cashed as soon as possible.
- Motion to approve by Mary Holley. 2nd by David Kilbourn. Carried.

9. Correspondence:

- Barb Miller received some address/email changes from agenda.
- David Kilbourn should receive address/email changes from the clubs to ensure records remain accurate.
- Mary Holley has received Thank You letters from Bursary recipients and 1 was returned from Ciera Vadnais as she was unable to go to school this year. Please see Bursary report attached as this one was given to next in line.

• Mike Holley received resignation letters from Hazel Heistad and Pearl Boettger for present positions. They will stay on to assist with some committees, if needed.

10. Reports:

- a. President-Mike Holley-Attached
- b. Zone Directors:
- 1-Lyle Olmstead-Attached report from Gordon Ball-Lyle to further contact Brooks and Medicine Hat.
 - 2-Yvonne Veldhuis-Attached.
 - 3-Ivan Crerar-Attached
 - 4-Winnona Kilbourn-Attached.
 - 5-No Report
 - 6&7-No Report-No Clubs
 - 8-Gail Steinke-Attached.
- c. Casino–Mary Holley-Chairperson-Next casino to be 4^{th} qtr of 2015, will not receive funds until 1^{st} Qtr of 2016.
 - Motioned by Mary that expenses not be paid unless person lives at least 100km away per gaming rules. 2nd by Lorraine Vivian. Carried.
 - All expenses paid come off AHPA's proceeds including meals. Due to extended hours many organizations are declining so we may get a call to have it earlier.
 - Motioned by Dianne Beck to let Mary make decision to go earlier. 2nd by Carol Casper. Carried.
 - d. Alberta Sport Connection-Grant-Winnona Kilbourn-Attached.
- e. Bursaries-Kathy Madu-Attached. Application to be changed to include personal paragraph.
- f. Canadians 2014-Mary Holley-Committee planned for 250, had 135 participants. Revenue exceeded expenses by about \$4000. We were able to pay out higher prize money than most previous years.
- h. Western Canada Classic-Jane Cordingley-Attached. Had 94 participants more than ever this year. In 2015 to be July 4&5 in Prince George, BC.
- i. Memberships-David Kilbourn-Handed out list to each club. New application form for 2015.

11. Old Business:

- New Clubs Package/Letter to new members/clubs. Some online, Horseshoe Canada website. Technical / Training Handbook from Saskatchewan was approved by Horseshoe Canada. Executive/Zone Directors to prepare letter from AHPA.
- Recruitment Committee-Provincial Membership Enhancement-Linda Skiehar-Attached.

12. New Business:

- Review Executive Travel Expense criteria-Mary Holley-Comes out of general account.
 Egon Sandau motioned we conform with gaming regulations to have funding start at 100km, 25Cents a km, 1 claim per household/vehicle. 2nd by Jane Cordingley. Carried.
- Zone Director's Duties-Mike Holley-In By-Laws. Can be assisted/clarified by Mike, if needed.
- Resolution to Horseshoe Canada-Winnona Kilbourn motioned that the # of Shoes to be pitched be 200 Per Day for all adult shoe limit games. 2nd by Lyle Olmstead. Carried. Dianne Beck to send to Horseshoe Canada.

- Pre-Registrations for Tournaments-Dianne Beck-All major tournaments in Alberta as
 well as all Calgary are to be pre-registered and the money is needed by registration
 date. Mailing times can be extended now in some areas, please phone Dianne if mailing
 payment. Scorekeepers are needed all day, please keep this in mind when leaving
 tournament early.
- Alternate Pitching Times for Major Tournaments-Winnona Kilbourn-Discussion regarding players playing alternate times in a two day tournament. A Players play points which can extend the day and their classes are usually scheduled in the afternoon. As there are other factors to consider, it is not always feasible to do this. Let Dianne / tournament director know if someone needs to be at another important function. She may be able to accommodate you. This is up to the tournament director.
- Review Criteria for Sportsman of the Year Award-Jackie Olmstead-criteria for this award to be worked on. Dates for nominations for Volunteer, Media and Builders awards need to be in earlier as AGM is earlier now. To be August 15. Hall of Fame need to be in by June 15.
- First Aid should be available for every sanctioned tournament-Mike Holley- Does not have to be major for smaller tournaments, however, minor supplies are needed and, if possible, should have a person there with first aid certificate/experience.
- Sanctioned Tournament Format-Mike Holley Rules for tournaments have been clarified, were in 2014 Spring newsletter. Per Horseshoe Canada, peewees are to pitch from 20ft. and only 30 shoes per game. We are a professional organization and as such our rules need to apply to all tournaments-cancellation applies and no alternate pitch or count all are to be used. League play is different.
- Zone 4-Portable Courts-Mary Holley Need to sell for \$600/set. Price of making new sets is \$194 plus GST for just the plastic parts for each end plus cost for steel and mounting brackets. Mould and first 20 sets of courts were purchased from gaming funds. Need to replace 5, using general account, to bring back to inventory of 20. Mary to find out if it would cheaper if larger quantity is ordered. Form for renting needs to be updated.
- Zone 4-Newsletter on Website-Winnona Kilbourn-Not all members have computer access. In future, newsletter and other forms including agenda will be on website as mailing costs are getting quite high. Clubs can print these for new members or those needing a paper copy without computer access.
- Zone 4 Volunteer Award-Mike Holley-This is not provincial so should not be presented at AGM
- Zone 4 Advertising for Canadians-Winnona Kilbourn-they had requested and paid for ¼ page ad in program. They were on donors sign only. This was unfortunately missed due to paper trail. No refund is needed.
- 13. Tentative Tournament Dates set for 2015. To be in Newsletter.
- 14. Report by Nomination Committee and Election of Officers: Winnona Kilbourn- 2nd Vice President (1 year), 1st Vice-President (2 years), Secretary (2 years), Tournament Director (2 years), Statistician (2 years):

2nd Vice-President - Cindy Ekkel nominated by Jackie. Barb stated that Louis Brousseau had verbally expressed an interest to Scotty. After discussion, a consensus decision was made by the assembled members that there was only one official nomination. It was decided that if a person was interested in running and they were unable to attend in person, that a letter stating their intentions was needed. – Cindy Ekkel elected by acclamation.

1st Vice-President - Jackie Olmstead elected by acclamation.

Secretary - Barb Miller nominated by Mike Holley. No other nominations, Barb Miller elected by acclamation.

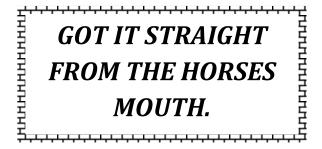
Tournament Director - Dianne Beck elected by acclamation Statistician - Jane Cordingley elected by acclamation.

- 15. Confirmation of Zone Directors. All confirmed.
- 16. Appointment of Committee Members Jackie Olmstead to replace Hazel Heistad on Builders Award. Linda Skiehar to replace Hazel Heistad on Alberta Sport Connection. Cindy Ekkel to replace Hazel Heistad on Media Award. David Kilbourn to replace Dianne Beck on Website. The Canadians 2014 Committee to be disbanded. David Kilbourn and Hazel Heistad to be for Sportsman of the Year.

Bank Signing Authorities-motioned by Mary Holley to be Treasurer – Mary Holley, 1st Vice-President - Jackie Olmstead, Secretary - Barb Miller, Tournament Director – Dianne Beck. Treasurer plus one of the above to sign on all cheques. 2nd by David Kilbourn. Carried.

- 17. Auditor for 2015-Motion by David Kilbourn that Carstairs Accounting Services to remain, 2^{nd} by Jackie Olmstead. Carried.
- 18. AGM date / location for 2015 Motioned by Jim Beck that AGM to be in Wetaskiwin on October 3, 2015 10:30am. Venue and price to be determined, 2nd by Erna. Carried.
- 19. Adjournment motioned by Kay Born at 4:55pm.
- 20. 5pm Supper Awards followed.

Minutes by Barb Miller



President's Report - AGM 2014

This year has been interesting and exciting. The transition from playing member to responsible executive member has been difficult for me as I have had to learn a whole new set of skills and how the dynamics in this organization work.

We as an organization have hosted the Western Canada Classic and the Horseshoe Canada Championships and, personally, I believe we did one heck of a good job. There were no negative comments heard and we received nothing but accolades. Many individuals made a point of complimenting us for hosting the two major tournaments in such a short timeframe and it was recommended that this practice of holding the two together continue in the future wherever possible.

Those making that recommendation really have no idea how much work was involved but the fact that we pulled it off with little or no problem is a compliment to the organizing committee and all the members of this organization.

Has everything been peaches and cream? Not even a little. Have there been mistakes made? Depends on who is asking. Personally, I think I have made some mistakes and those I hope never-to make again and, hopefully, I can fix any problems that my mistakes have made. But having said that, I have made some decisions regarding the direction of this organization that I believe needed to be made and some decisions that were mandated by requirements and regulations. Not everyone agrees with the changes but that is why we have this organization and why we have democratic process. Unfortunately, democratic process is sometimes too slow and cumbersome and that is why we have an executive to make those decisions that require a quicker resolution. So, if you disagree with decisions made by your executive, members that have been elected by the membership to hold those positions, then step up and run for election to the executive so that you can have a more pronounced effect on the decisions made on the day-to-day operation of this organization. If you don't have the time to do that, then make sure you know who your zone representative is and who the executive members are and let them know of your displeasure.

And lastly, I would like to take the time to thank all the members of this organization and the executive and board for their time and effort in the last year, and especially, I would like to thank Hazel, our 2nd vice president, and Pearl, our league statistician, for their contribution to the running of this organization, for the many years of service and dedication to the sport of horseshoe pitching and just generally for all their help and support.

Thank you.

Mike Holley



Lethbridge Horseshoe Club (Zone 1)

The season of 2014 for the Lethbridge Club was very successful. The weather was good except for some rain and we also were able to make these days okay on a different night.

Some of our players attended as many tournaments as they could and were successful in placing and enjoyed being there.

We have members that do not play horseshoes but are good members and every little bit helps. We also had another casino in 2013 which is a benefit to our club and we were able to donate a large amount to the AHP A to help their expenses for tournaments.

Our members enjoyed the year end supper and entertainment at the Henderson Lake Golf course on October 2nd. It is in the same area as our horseshoe pits.

Looking forward to another year of good weather and good pitching in 2015.

Submitted by Gordon Ball President. Dated October 2014.



Gordon and Vera Ball

Celebrated their 65th Wedding Anniversary

June 1, 1949 - June 1, 2014

Zone 2 Report October 2014

We are down to only 2 active clubs, Cochrane & Olds. Cochrane had a good turn out this year. Olds is having some difficulty with their executive & hosting their tournament. We are working with

Larry Chrest to correct this and hope to have a tournament in 2015.

Jane Cordingley on behalf of Yvonne Veldhuis, Zone 2 Director.

Zone 3 – October 2014 Calgary Horseshoe Club

The Club has had a very busy yuear. Have made a lot of improvements to inside courts, also installing a new wheel chair ramp. Furnace rooms have been upgraded to meet codes.

Tournaments also have been very successful this year. May tournament, Provincials, Western Classic and Memorial. Western Classic had 94 players. Canadians had 135 players. With Dianne Beck management team the tournaments went off with very few hitches. Thanks Dianne and helpers for a job well done.

Calgary now has a membership total of 82 members for 2014 year. Had a big year with rentals this year. I'm closing I would like to thank Wies and Egon and others for their help this year.

Thanks, Ivan Crerar.

Zone 8 - October 2014

Contacted Ray Prevost about setting a meeting to help him get a sanction tournament organized in the spring. He has chosen a spot for the pits and is waiting approval from the town of High Prairie.

I told him Terry and I would be available to come over and help him in anyway we could to get the club going.

Gail Steinke.

Zone 4 2014

Wow—what a warm, wonderful summer we experienced! Regardless of the heat, Zone 4 Clubs hosted horseshoe tournaments as scheduled. Many of the tournaments were well attended by participants from all over the province. Silent auctions, 50/50 draws and potlucks were shared by participants, volunteers and the public.

Horseshoe players from Zone 4 participated in the Provincials in Calgary, the Worlds held in Buffalo, New York, in the Western Classic held in Calgary and in the Canadians, also held in Calgary this past summer. Congratulations to all the Zone 4 players and the AHPA players from our sister clubs who participated in these events.

Unfortunately, our member numbers in various Zone 4 clubs are on the decline. Lougheed may be hosting their final tournament in the summer of 2015. Both Bentley and Lacombe horseshoe clubs are facing critical decisions as to remain viable. The town of Bentley will be celebrating their $100^{\rm th}$ year during 2015. I believe the Bentley Horseshoe Club was formed in 1973, therefore will be celebrating their $42^{\rm nd}$ year in conjunction with Bentley Days.

On the plus side, many of the Zone 4 horseshoe players support not only their clubs' tournament but those of the other Zone 4 clubs and those of the other zones in the AHPA. Volunteerism is the name of the day. The clubs work together to ensure our tournaments are held, the courts kept in good repair, the refreshments and lunches delectable and information from the Zone 4 clubs and other clubs in the AHPA is shared.

In closing, I would like to thank all the horseshoe players and volunteers from not only our zone but from around the province for ensuring each of our tournaments, large or small, were a success. I hope you have a good winter and look forward to seeing you all in the spring.

REMEMBER THAT THE HORSE THAT FINISHES A NECK AHEAD WINS THE RACE

Alberta Sports Connection

October 4, 2014

Hello folks. After playing telephone, email, and mail tag for a few weeks in March, ASPRWF informed us that they received all of the required paperwork and signatures, enabling us to receive our grant. During this past spring, ASPRWF underwent many changes. These included numerous changes of contact and last, but not least, development of a new logo to place onto documents. It is much easier to type ASC than ASPRWF! If you are wondering what the new logo looks like, you will see I up in the corner on the new membership forms. The Chair of ASC placed a message in our Canadian Handbook when Alberta hosted the Canadian Horseshoe Championships this past summer.

By the end of March, our association was required to submit a 3-5 year strategic plan. This plan basically entails what our association is, who belongs to it, how we operate, what our future plans are and how the association will strive to meet all the elements of this plan. Without the assistance of my committee members, Hazel Heistad and Linda Skiehar, this detailed plan would not have evolved. Thanks for all your hard work ladies.

As chair of this committee, a few weeks ago I received by email the new survey to be completed by March 1, 2015. As usual, many of the questions are different than those from last year so don't be surprised if I contact some of you for information. Now that I have the survey to complete, I imagine I will shortly receive the biggie----the document whereby our association completes pre and post analysis sheets for each of our items of revenue and of expenditure. This works out to roughly 80 forms by the time this is completed. In addition to forwarding this to ASC by email, I also print a hard copy to be placed in our Alberta Room.

Kudos to our treasurer---she presented me with the financials for this past year (September 1,2013-August 31,2014) as well as the projected budget for our current year (September 1, 2014-August 31,2015) at the memorial tournament in Calgary. Usually the above work has to be submitted by December, so I will be busy once it arrives. Because this is an election year for various positions on our provincial executive, I am also expected to submit this new listing. I often rely on our secretary for this information. Once these are sent, I require our treasurer to forward a copy of our provincial audit for the past year to our contact at Alberta Sports Connection. Next, our ASC contact schedules a meeting to discuss the information. Finally, I then have to get our president to sign the final form and trust our mail system to have it arrive on time as an original signature is required.

Steady progress has been made towards achieving our goals listed in our 3-5 year strategic plan. The Horseshoe Start-up package is close to completion and will then be available on the AHPA web site or from your Zone Director. The goal of hosting one interprovincial and one national in the next 5 years was met with the completion of the Canadian Championships in Calgary in August of 2014. The Membership Enhancement committee had completed their package and will be available on the AHPA website in the near future. Another goal deals with the formation of a provincial website. It is up and running. Information such as tournament schedules, membership enhancement, bylaws, newsletters, etc are in the plans to be able to access through the website. Youth participation increased during the past year, at the peewee and junior levels. We hope this will continue in the future.

Back to the survey and subsequent submissions of information. Once approved by Alberta Sports Connection, our grant is forwarded to us in 2 installments. For your information, the monies we receive from this grant are placed in our general revenue fund. We then have a break for the summer before all this commences again next fall.

Winnona Kilbourn

Hi Mary,

I am not sure if we can make it to the AGM this year so I thought that I would write out the Bursary Committee report to read out if I can't make it.

We had 21 applications for bursaries this year which created a new problem for us as we only can give out 10. Two of the applications were incomplete and therefore not considered. The 19 remaining gave us lots of headaches as we tried to be as fair as we could in giving our decision. We decided that in the future we need to sit down with a few key people and figure out a criteria which will help us in deciding who to give these bursaries to. We finally decided to first consider first time applicants and people who applied last year and did not get one. Then we decided that if more than one applicant was from the same family we would give only one bursary. As we worked our way down the list we reconsidered people who had received a bursary last year until we finally got our 10 recipients.

The following people will receive \$1000 each to further their studies.

Ciera Vadnais, Vegreville

Daniel Stamper, Edmonton

Cory Schrauwen, Red Deer

Gordon Amold, Red Deer

Samantha Vriend.Red Deer

Kelsey Peterson, Edmonton

Brayden Jackson, Blairmore

Breanne Biccum, Lethbridge 2

Nichole Grocock, Blackfalds 2

Taylor MacKinnon, Lethbridge 2

We would have loved to give all of the applicants a bursary but could not.

I sent a letter to the applicants who did not get a bursary explaining the reason(in the case of incompletion) and the fact that we had many more applicants than bursaries.

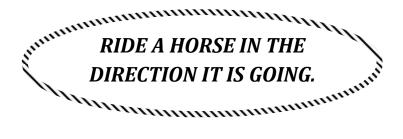
Kathy Madu, Chair Bursary Committee

WESTERN CANADA CLASSIC – 2014

This year's tournament in Calgary was very well attended with 94 players. Team Challenge was held Friday night. We had a cap of 40 Players. Some bugs still need to be worked out. Next year, 2015, will be held in Prince George, BC. Date to be announced.

Confirmed date, July 4-5, 2015 (e-mail received during meeting).

Jane Cordingley



Membership Enhancement - AGM Report

The first thing is to define who we are trying to attract:

- 1. More young people
- 2. More families: have a family open house on a Sunday afternoon. Like's attract like's. They will bring a neighbour
- 3. Retiree's- have an advertised open house for them

How are we going to advertise for more members: We are an electronic age now so let's use it.

1Provincial Web Page

- 1. More user friendly
- 2. Have location of all existing Horseshoe Courts and addresses with directions
- 3. Have all activity of Alberta Clubs listed
- 4. Link to horseshoe Canada, NHPA, Alberta Clubs with web addresses
- 5. Have a copy of our newsletter on the web page (it has all of the contacts for each club)bn

2. Web Pages of Cities who have Active Clubs or Courts

- 1. Have the contact name of President of Club, location and directions to the club under the recreation link of the city or town web/develop a web page for the club and ask the city to have a link to it on their web page
- 2. List the mission of the club and the past achievements of the club
- 3. What is the cost to join
- 4. Have dates and times club is open re: league play
- 5. Have dates and times of all tournaments at the club
- 6. Lind into the city's sports related web page

3. Individual Clubs

- 1. Be listed with the local Chamber of Commerce and Municipal Office
 - Location of existing courts
 - Contact person
 - Dates and times of league play
 - Date of tournaments
- 2. Advertise the following ways for membership, tournaments:
 - 1. Local media- include local radio stations, community cable information channel, local newspapers (daily or weekly). Ensure information given to them if tournament held during town celebration eg fairs, Bentley Days
 - 2. Posters(to be developed) "Over 50" clubs, senior drop-ins, senior residential facilities(eg lodges)
 - 3. Schools- public, private, catholic
 - 4. Youth activities such as Girl Guides, Scouts, Boys and Girls Clubs
 - 5. Recreation Centers, arenas
 - 6. Schedule your club to have family days, over 50, bbg, lessons, etc
 - 7. Summer Camps
 - 8. Local Campsites
 - 9. Demonstration of sport at fairs, Mayors' Tea Party(local events). May use the portable pits for these
- 3. Be relevant to the specific group you are trying to attract. If you are trying to attract men andwomen with young families, then centringaround children is relevant.
- 4. Once a new member joins or comes to play. Be positive, polite and attentive to them. Let them know the next event and personally invite them to come.
- 5. Networking is one of the most important things for a person or club to do. To start with it's important to maintain contact with you club's past members. Do this whether they have retired or resigned or relocated. These members have been there and done it, they can often be the best advertising for your club, as long as they are a positive influence to the club.
- 6. Build working relationships with other service clubs and community groups in your area: Lions Clubs, over 50, community associations. Build a relationship with other clubs in the association. It is not a competition between clubs our goal is to enhance memberships for AHPA and our individual Clubs.
- 7. List clubs in community directories.
- 8. Invite other clubs in the city to visit and play
- 9. Invite MLA's to play.
- 10. <u>www.civitan.org/clubsuccess.pdf</u> is a how to manual for adding new members for club success. Form a committee and follow the manual.

Note: It is the responsibility of each affiliated club, not just the AHPA, to recruit new members.

If your club has other ideas that may assist in recruiting new members, please share with the Recruitment Committee or the executive of the AHPA.

AHPA ANNUAL AWARDS 2014

Hall of Fame Terry Steinke (Male Player)

Volunteer of the year Gail Steinke

Builders Award Cindy Ekkel

Media Award The Leduc – Wetaskiwin Pipestone

Player of the year Steve Moody

Provincial Most Improved: Ladies Irene Nanninga 29.08% - 38.03%

40' men Dave Burrows 18.69% - 25.38%

30' men Don Cookson 18.31% – 22.85%

AHPA LEAGUE CLUB AWARDS 2014

BENTLEY

High Average – David Kilbourn 21.0% High Game Over Average – Hazel Heistad +21.2%

Most Improved – June Norvilla 3.10% Player of the Year – Logan Mehls

CALGARY WINTER Tuesday

High Average – Egon Sandau 42.23% High Game Over Average – Tony Veldkamp +0.21%

Most Improved – Leo Cininx +7.35% Player of the Year – Leo Coninx

CALGARY WINTER Senior

High Average – Egon Sandau 45.8% High Game Over Average – Linda Skiehar +36.2%

Most Improved – Mike Conzemuis +5% Player of the Year – John Winfield

CALGARY SUMMER Tuesday

High Average - Egon Sandau 46.59% High Game Over Average - Alice Schmidt +37.0%

Most Improved – Emvie Antonio +6.01% Player of the Year – Egon Sandau

CALGARY SUMMER Senior

High Average – Egon Sandau 51.6% High Game Over Average – Egon Sandau +35.0%

Most Improved – Rick Thompson +12.8% Player of the Year – Gary Vallia

COCHRANE

High Average – Don Courville 48.03% High Game Over Average – Donna Tomecek +17.75%

Most Improved –Donna Tomecek + 3.32% Player of the Year – Jane Cordingley

(Provincial Champ) (Canadian Champ)

<u>INNISFAIL</u>

High Average – Charley Whatley 39.17% High Game Over Average – Stu Little +29.97%

Most Improved – Matt Coninx +11.9% Player of the Year – Charley Whatley

LACOMBE

High Average – Joe Reichert 24.9% High Game Over Average – Noel Peterson +20%

Most Improved - Winnona Kilbourn +.6% Player of the year – Noel Peterson

WETASKIWIN

High Average – Steve Moody 36.6% High Game Over Average – Harry Ekkel +13.67%

Most Improved – n/a Player of the year – Cindy Ekkel

2015 AHPA SANCTIONED TOURNAMENT SCHEDULE

<u>#</u>	<u>DATE</u>	<u>CLUB</u>	<u>S or D</u>	<u>CONTACT</u>	<u>PHONE</u>	ENTER BY	Camping / Potluck
62-15- 001	18-0ct-14	Calgary Winter	Singles	Dianne Beck Calgary Club	403-236-8220 403-279-0606	Pre Reg Oct. 16	No/No
62-15- 002	8-Nov-14	Calgary Winter	Singles	Dianne Beck Calgary Club	403-236-8220 403-279-0606	Pre Reg Nov. 6	No/No
62-15- 003	17-Jan-15	Calgary Winter	Singles	Dianne Beck Calgary Club	403-236-8220 403-279-0606	Pre Reg Jan. 15	No/No
62-15- 004	21-Feb-15	Calgary Winter	Singles	Dianne Beck Calgary Club	403-236-8220 403-279-0606	Pre Reg Feb 19	No/No
62-15- 005	21-Mar-15	Calgary Winter	Singles	Dianne Beck Calgary Club	403-236-8220 403-279-0606	Pre Reg Mar 19	No/No
62-15- 006	18-Apr-15	Calgary Winter	Singles	Dianne Beck Calgary Club	403-236-8220 403-279-0606	Pre Reg Apr 13	No/No
62-15- 007	15-May-15	Memorial Classic	Singles	Dianne Beck	403-236-8220	Pre Reg By	Yes/TBA
62-15- 008	16-May-15	2 Separate days	Singles	Calgary Club	403-279-0606	11-May-15	\$7/\$10
62-15-	23-May-15	Out West 2000	Singles	Gordon Befus	403-746-3153	9:00 AM	Yes / Yes
009	24-May-15	Arbutus	Doubles			10:00 AM	Free
62-15-	6-Jun-15	Red Deer Open	Singles	Kay Born	403-396-1803	9:00 AM	Yes / Yes
010	7-Jun-15	Red Deer Open	Doubles	Margaret Grahn	403-347-2088	10:00 AM	Free
62-15- 011	13-Jun-15	Lougheed Open	Singles	Hugh Derraugh	780-386-3772	9:00 AM	Yes / Yes
62-15- 012	14-Jun-15	Lougheed Open	Singles			10:00 AM	Free
62-15-	27-Jun-15	Provincials	2 Day	Dianne Beck Calgary Club	403-236-8220 403-279-0606	Pre Reg By	Yes/TBA
013	28-Jun-15	at Calgary	Tournament	See entry for	m for details	22-Jun-15	\$7/\$10
	4-Jul-15	Western Classic	2 Day	Vic Valley		Pre Reg By	V (MD.4
	5-Jul-15	Prince George, BC	Tournament	See entry for	m for details	TBA	Yes / TBA
62-15-	11-Jul-15	Cochrane Open	Singles	Henry Veldhuis	403-932-2097	9:00 AM	Yes / No
014	12-Jul-15	Cochrane Open	Doubles			10:00 AM	Free
	13-Jul-15	World Championsips	2 week	More informa	tion to follow	Pre Reg	On Site
	25-Jul-15	Topeka, Kansas	Tournament	See entry for	m for details	TBA	Power

62-15-	18-Jul-15	Ponoka Open	Singles	Noel Petersen	403-783-6901	9:00 AM	Yes / Yes
015	19-Jul-15	Ponoka Open	Doubles			10:00 AM	Free
62-15- 016	1-Aug-15	Wetaskiwin	Singles	Cindy Ekkel	780-352-5455	9:00 AM	Yes / Yes
62-15- 017	2-Aug-15		Singles			10:00 AM	\$20 - \$30
62-15-	8-Aug-15	Bentley Open	Singles	Paul Norvila	403-748-2154	9:00 AM	Yes / Yes
018	9-Aug-15	Bentley Open	Doubles			10:00 AM	\$20
	12-Aug-15	Canadians	5 day	Dianne Beck	403-236-8220	Pre Reg	Details to
	15-Aug-15	St. Stephen, NB	Tournament	See entry for	m for details	TBA	follow
62-15-	22-Aug-15	Alberta Open	2 day	Dianne Beck	403-236-8220	Pre Reg	Yes / Yes
019	23-Aug-15	Lacombe	Tournament	See entry	form for details	17-Aug-15	<i>\$6</i>
62-15-	29-Aug-15	Innisfail Open	Singles	Myrna Kissick	403-227-6507	9:00 AM	Yes / Legion
020	30-Aug-15	Innisfail Open	Doubles			10:00 AM	Free
62-15- 021	12-Sep-15	Calgary Open	Singles	Dianne Beck Calgary Club	403-236-8220 403-279-0606	Pre Reg By	Yes/TBA
62-15- 022	13-Sep-15	Calgary Open	Singles	Register for a	one or both days	9-Sep-15	\$7 / \$10

Dates for major tournaments will be confirmed with entry forms in the spring newsletter.

For any changes or corrections to tournament or contact information please contact the AHPA Statistician, Jane Cordingley at 403-980-9998 or e-mail jmcordingley@hotmail.com

IF YOU DO NOT SEE YOUR TOURNAMENT LISTED, THIS IS BECAUSE YOU DID NOT HAVE IT CONFIRMED AT THE AGM. IF YOUR CLUB WISHES TO HOST A TOURNAMENT, PLEASE ENSURE YOUR CLUB REGISTRATION HAS BEEN PAID TO THE SECRETARY, BARB MILLER, AND CONTACT THE STATISTICIAN, JANE CORDINGLEY, TO BOOK YOUR TOURNAMENT. THERE ARE THREE OPEN WEEKENDS THAT YOU MAY HOLD YOUR TOURNAMENT.

DATES AVAILABLE HAVE NOT BEEN POSTED, SO CONSULT A CALENDAR.

RIDE THE HORSE IN THE DIRECTION THAT IT IS GOING!

AHPA 2014 PLAYER OF THE YEAR POINTS TOURNAMENTS INCLUDED:

<u>ALL ALBERTA SANCTIONED TOURNAMENTS including PROVINCIALS</u> <u>CANADIANS, WESTERN CANADA CLASSIC and the WORLDS</u>

(3 points for 1st, 2 points for 2nd, 1 point for 3rd) (Tie Breaker: most 1st, most 2nd, most 3rd)

	LAST NAME	FIRST NAME	<u>3 points</u> <u>FIRST</u>	<u>2 points</u> <u>SECOND</u>	<u>1 point</u> <u>THIRD</u>	<u>TOTAL</u>
1	MOODY	STEVE	7	5	1	<i>32</i>
2	CORDINGLEY	JANE	6	5	4	<i>32</i>
3	<i>NANNINGA</i>	ALVIN	8	2	2	<i>30</i>
4	OLMSTEAD	LYLE	5	6	2	29
5	<i>NANNINGA</i>	IRENE	5	4	2	<i>25</i>
6	KILBOURN	DAVID	2	7	3	<i>23</i>
7	HOLLEY	MARY	2	6	5	<i>23</i>
8	CRERAR	IVAN	4	3	3	21
9	MILLER	<i>JOAN</i>	4	3	3	<i>21</i>
<i>10</i>	<i>ANTONIO</i>	<i>EMVIE</i>	3	3	5	20

This year's player of the Year participated in 17 tournaments - finishing 1st in 7 of them, 2nd in 5 of them and 3rd in 1. This gave him a total point count of 32.

PAST PLAYER OF THE YEAR AWARD WINNERS

<u>YEAR</u>	<u>WINNER</u>	TOWN/CITY	<u>CLASS</u>	<u>POINTS</u>
2000	ED CLAUSSEN	MEDICINE HAT	30' MEN	N/A
2001	DON GRIFFITH	CALGARY	30' MEN	N/A
2002	WINNONA KILBOURN	RED DEER	WOMEN	N/A
2003	INA FRYINGPAN	FROG LAKE	WOMEN	50
2004	GEORGE FRYINGPAN	FROG LAKE	40' MEN	36
2005	INA FRYINGPAN	FROG LAKE	WOMEN	39
2006	RED GILMORE	OLDS	30' MEN	31
2007	CECIL NORDVALL	CALGARY	30' MEN	26
2008	LARRY GRIFFITH	WESTLOCK	30' MEN	<i>37</i>
2009	LARRY GRIFFITH	WESTLOCK	30' MEN	41
2010	LARRY GRIFFITH	WESTLOCK	30' MEN	<i>56</i>
2011	ALVIN NANNINGA	NEERLANDIA	30' MEN	29
2012	LYLE OLMSTEAD	CLARESHOLM	30' MEN	36
2013	LYLE OLMSTEAD	CLARESHOLM	30' MEN	41
2014	STEVE MOODY	WETASKIWIN	40' MEN	<i>32</i>

ALBERTA HORSESHOE PITCHERS ASSOCIATION

HALL OF FAME INDUCTEE 2014

Name: Terry Steinke

Terry has always liked playing horseshoes at picnics, family reunions, etc.

Terry's first competitive horseshoe tournament was at the Senior Games at Olds in 1999. He won 1st place in the class C of Senior men's and never looked back. He has gone on to play and win many horseshoe tournaments in the U.S. and across Canada in Canadian Championships. The Western Canada Classic and other regional and local tournaments.

Terry placed 2nd in his division in the World Championship in Bismark N.D. in 2000 Terry placed 3rd in the Canadians in 2011 and 6th in 2013. He has also placed 3rd at the BC International in Abbottsford, B.C.

Terry won the Alberta Provincial Championship Men Division for six years in a row from 2004 to 2009.

Along with his other accomplishments, Terry had the high game for Alberta in 2006 of 82.5% and again in 2010 with 86.4%. He was voted Sportsman of the Year in 2007.

He has his name on the doubles trophy in Wanham 7 years. This year he had 41 doubles. He is always considerate, fair and has a happy smile even when he is losing. He also does his part in volunteering with judging and scorekeeping including at the World Championships and Canadian Championships. He continually sets a good example for the younger players by helping out with whatever needs doing – clean up, fixing pits or even cooking breakfast. At 77 years old, Terry continues to be competitive and enjoys the game of horseshoes and the fellowship of players at every level of the game.



Good things come to people who wait, but better things come to those who go out and get them. Anonymous

VOLUNTEER OF THE YEAR 2014

The nominee for the 2014 volunteer of the year has been active and volunteering in many capacities for many years but 2014 has been a very special year with the AHPA co-hosting both the Western Canada Classic and the Canadian Championships in Calgary. This individual has been a positive, encouraging and helpful part of local, provincial, and national tournaments, fund raising and organizing.

This year, this individual spent 10 long days at the Calgary club helping with registrations, silent auctions, selling 50/50 and raffle tickets, making signs, giving advice to out of province players and just generally being there for the tournament director and the organization.

The year didn't start in August but months before with helping raise funds by helping in the kitchen and the bar. She generously shared her talents and time both provincially and in her zone by helping established and new clubs. One of her many talents is painting, and she has donated prints to silent auctions and this year to the raffle.

Please join me in congratulating this year's volunteer of the year – GAIL STEINKE.



Albert Horseshoe Pitchers Association Builder's Award 2014

Name: Cindy Ekkel

This lady comes from a horseshoe pitching family. Mom made sure all the kids learned how to pitch shoes and entered them in tournaments. Well, that was all and fine... until they got to know more than their mom and dad, and of course, they were older too! So, the shoes went by the wayside for a few years...quite a few years, but lo and behold, once a horseshoe pitcher, always a horseshoe pitcher. So, you guessed it, this fine lady is back pitching shoes. She's into it all the way. In fact, she started a new club! Have had their first tournament already and a successful one too!

I'm not sure she was quite ready for all the hard work that goes into setting up a tournament, but she handled it very well. There was quite a bit of help, which we all need when setting up and running a tournament.

She is a true builder in horseshoe pitching. There is a really nice aspect to this as it is her mom Sophie's trophy. To keep it in the family all the way by having her brother do the honors. Our Builders Award winner also throws her moms shoes. Please join us in congratulating Cindy Ekkel as the winner of the 2014 Builders Award.





MEDIA AWARD NOMINATION

The Wetaskiwin Horseshoe Club would like to Nominate THE LEDUC - WETASKIWIN PIPESTONE





The **Leduc - Wetaskiwin Pipestone Flyer** is a small "independently owned and operated" weekly newspaper that is very much appreciated by the community and is eagerly read is because it covers even the <u>smallest</u> local interest news stories such as school news, sporting events and local club events and news. They distribute over 23,700 papers weekly, predominately by Canada Post to surrounding communities.

In order to thrive and grow economically, it is essential for smaller communities like Wetaskiwin to have this local representation.

I informed the Pipestone Flyer of the forthcoming formation of a Horseshoe Club in Wetaskiwin and the very next day I received a call from Columnist Margaret Chegwin and we spoke on the phone for over 45 minutes. I told her of our "work bee" date to get started on refurbishing of the Courts at the Lions Campground and was surprised to see her in attendance. She asked questions and took more pictures.

Margaret showed up at our first League Night play and took many pictures. She did an amazing write-up regarding our Club which included a picture of Steve Moody and Harry Kostiuk pitching shoes.

During our Tournament weekend, Margaret spent hours in the very hot sun, talking to players, taking pictures and stayed to the very end (which was late due to playoffs) to get result pictures and names. Again we got a nice write-up with picture in the paper.

While at the Bentley Tournament (perhaps covering it??), Pipestone Writer Barry McDonald approached me and genuinely asked how the Club was doing and how our tournament went.

Larger Newspaper companies just don't seem to care about the "little guys" and information regarding small organizations and groups, seem to get shuffled under the table.

Not only does the Pipestone cover local news and follow non-profit groups and organizations, they freely will suggest ideas for them as well. Pipestone Flyer is a publication that CARES.

Respectively Submitted by the

Wetaskiwin Horseshoe Club

Receiving on behalf of the Pipestone Flyer is

Margaret Chegwin.




New Angels





Vern Lynde 1928 - 2014



A Iberta H orseshoe P itchers A ssociation Provincial Championships June 28 & 29, 2014

<u>Place</u>	<u>Canstats</u>	<u>Player</u>	<u>Prov.</u> MF	<u>Won</u> N'S 40'		<u>H/G</u>	<u>Ringers</u>	<u>Shoes</u>	<u>Ringer%</u>
1	623389	STEVE MOODY	AB	12	0	69.23%	249	486	51.23%
2	621996	SCOTTY MILLER	AB	8	4	57.50%	213	568	37.50%
3	621685	IVAN CRERAR	AB	2	10	43.33%	154	528	29.17%
4	623379	BRUCE GRANDEL	AB	2	10	35.00%	143	566	25.27%
	023377	DROCE GRAINDEE	I	N'S 40'		33.00 70	113	500	23.27 70
1	621577	RAY MADU	AB	9	3	37.50%	115	480	23.96%
2	623459	DOUG SHERK	AB	8	4	35.00%	102	480	21.25%
3	621033	DAVE BURROWS	AB	5	7	47.50%	122	480	25.42%
4	621430	LOIS BROUSSEAU	AB	5	7	30.00%	77	480	16.04%
5	422480	DAVID KILBOURN	AB	3	9	25.00%	95	480	19.79%
			<u>ME</u>	N'S 40'	<u>C</u>				
1	623440	CLIFF MILLER	AB	10	2	27.50%	74	480	15.42%
2	623469	STEVE LOCKHART	AB	7	5	20.00%	66	480	13.75%
3	623439	RAY PREVOST	AB	4	8	25.00%	81	480	16.88%
4	622840	MIKE HOLLEY	AB	3	9	22.50%	<i>57</i>	480	11.88%
			<u>ME</u>	N'S 40'	<u>D</u>				
1	621394	WILLIAM STEVENSON	AB	8	0	26.00%	72	400	18.00%
2	623540	DARCY WILTSE	AB	4	4	22.00%	71	400	17.75%
3	623309	PETER SKIEHAR	AB	0	8	12.00%	34	400	8.50%
			<u>L</u> A	ADIES A					
1	621064	JANE CORDINGLEY	AB	11	1	67.65%	335	<i>572</i>	58.57%
2	621217	MYRNA KISSICK	AB	1	11	56.94%	248	<i>572</i>	43.36%
			<u>L</u> A	ADIES B					
1	622879	THERESA LAFORCE	AB	10	2	52.50%	191	480	39.79%
2	622821	IRENE NANNINGA	AB	7	5	42.50%	172	480	35.83%
3	621431	JEAN BROUSSEAU	AB	5	7	45.00%	146	480	30.42%
4	622771	HILDA LAARZ	AB	2	10	35.00%	106	480	22.08%
			<u>L</u> A	<u>ADIES C</u>	•				
1	622449	WINNONA KILBOURN	AB	9	3	32.50%	103	480	21.46%
2	623308	LINDA SKIEHAR	AB	8	4	27.50%	<i>7</i> 9	480	16.46%
3	623004	DOREEN PEERS	AB	7	5	27.50%	92	480	19.17%
4	622577	MARY HOLLEY	AB	4	8	30.00%	73	480	15.21%
5	622126	ALICE SCHMIDT	AB	2	10	25.00%	85	480	17.71%
			<u>L</u> A	DIES D	!				
1	622553	CINDY E. EKKEL	AB	10	2	32.50%	94	480	19.58%
2	622993	LINDA SPARKS	AB	7	5	25.00%	53	480	11.04%
3	623450	JOAN MILLER	AB	5	7	32.50%	61	480	12.71%
4	623378	ERNA DREGER	AB	2	10	17.50%	33	480	6.88%

A Iberta H orseshoe P itchers A ssociation Provincial Championships June 28 & 29, 2014

SANCTIONED TOURNAMENT NUMBER - 62-14-012

<u>Place</u>	<u>Canstats</u>	<u>Player</u>	Prov.	<u>Won</u>	<u>Lost</u>	<u>H/G</u>	<u>Ringers</u>	<u>Shoes</u>	<u>Ringer%</u>
				<u> 30' A</u>					
1	622131	LYLE OLMSTEAD	AB	9	3	74.00%	420	656	64.02%
2	621309	ALVIN NANNINGA	AB	7	5	71.43%	404	682	59.24%
3	622623	TERRY STEINKE	AB	5	7	73.33%	384	660	58.18%
4	623299	EGON SANDAU	AB	3	9	61.11%	326	614	53.09%
				<u> 30' B</u>					
1	621067	DON COURVILLE	AB	6	2	58.00%	172	400	43.00%
2	623339	CHARLEY WHATLEY	AB	4	4	46.00%	143	400	35.75%
3	622878	ROGER LAFORCE	AB	2	6	42.00%	137	400	34.25%
				<u> 30' C</u>					
1	622924	ALAN PEERS	AB	8	4	57.50%	158	480	32.92%
2	622920	EUGENE DOMSHY	AB	7	5	32.50%	109	480	22.71%
3	623427	VERN KOENIG	AB	6	6	37.50%	109	480	22.71%
4	623305	WIES VALCKX	AB	3	9	30.00%	80	480	16.67%
				<u> 30' D</u>					
1	623536	CORNELIUS TAKS	AB	8	4	25.00%	76	480	15.83%
2	623511	ALFRED HANSEN	AB	7	5	32.50%	83	480	17.29%
3	623531	EMVIE ANTONIO	AB	5	7	25.00%	61	480	12.71%
4	623537	STUART LITTLE	AB	4	8	17.50%	39	480	8.13%

ALBERTA PLAYERS

46



Western Canada Classic Aug. 9 & 10, 2014

SANCTIONED TOURNAMENT NUMBER - 62-14-019

<u>Place</u>	<u>Canstats</u>	<u>Player</u>	<u>Prov.</u>	<u>Won</u>	<u>Lost</u>	<u>H/G</u>	<u>Ringers</u>	<u>Shoes</u>	<u>Ringer%</u>
			<u>30</u>	FT MEN	<u> </u>				
1	612104	MATT HONKANEN	ВС	8	2	77.50%	238	400	59.50%
2	622131	LYLE OLMSTEAD	AB	7	3	72.50%	237	400	59.25%
3	622623	TERRY STEINKE	AB	6	4	80.00%	256	400	64.00%
4	621309	ALVIN NANNINGA	AB	6	4	75.00%	251	400	62.75%
5	622512	JIM GRANT	ВС	2	8	62.50%	176	400	44.00%
6	623299	EGON SANDAU	AB	1	9	<i>57.50%</i>	182	400	45.50%
			<u>30</u>	FT MEN	<u> </u>				
1	650647	JOHN JANSEN	ON	10	0	70.00%	229	400	57.25%
2	622016	ROY SPELREM	AB	6	4	67.50%	207	400	51.75%
3	618032	RICHARD STEVENS	ВС	4	6	55.00%	171	400	42.75%
4	615071	RON FLEET	ВС	4	6	55.00%	161	400	40.25%
5	621067	DON COURVILLE	AB	4	6	47.50%	156	400	39.00%
6	630357	JIM FEENEY	SK	2	8	52.50%	153	400	38.25%
			<u>30</u>	FT MEI	<u>V C</u>				
1	630766	PETER HARBARUK	SK	8	2	52.50%	143	400	35.75%
2	623221	NOEL CHENARD	AB	7	3	37.50%	118	400	29.50%
3	630289	KEN WHITE	SK	6	4	52.50%	131	408	32.11%
4	630030	GLEN RAYNER	SK	4	6	42.50%	149	400	37.25%
5	611289	BOB BARKER	ВС	4	6	45.00%	136	408	33.33%
6	622878	ROGER LAFORCE	AB	1	5	45.00%	53	240	22.08%
			<u>30</u>	FT MEN	<u>I D</u>				
1	622829	HARRY KOSTIUK	AB	9	1	40.00%	120	400	30.00%
2	612230	BOB PRICE	ВС	6	4	40.00%	118	400	29.50%
3	610527	IRVINE THORPE	ВС	5	5	40.00%	97	400	24.25%
4	610221	ARCHIE RADOWITS	ВС	5	5	35.00%	85	400	21.25%
5	612137	MARCEL PINETTE	ВС	3	7	40.00%	86	400	21.50%
6	630623	GERALD FROSTAD	SK	2	3	27.50%	43	200	21.50%
			<u>30</u>	FT MEI	<u> </u>				
1	630172	DEAN GALANDIE	SK	9	1	37.50%	104	400	26.00%
2	623463	LEO CONINX	AB	7	3	37.50%	98	400	24.50%
3	623531	EMVIE ANTONIO	AB	5	5	37.50%	72	400	18.00%
4	610880	FRANK HUBICK	ВС	4	5	20.00%	41	360	11.39%
5	612921	HERB BOSCHMAN	ВС	4	6	25.00%	71	400	17.75%
6	623305	WIES VALCKX	AB	1	9	20.00%	42	400	10.50%

Western Canada Classic Aug. 9 & 10, 2014

M	EΝ	J'S	A
1.1			л

			<u> </u>		_					
1	630148	COLIN FINNIE	AB	11	1	72.50%	294	480	61.25%	
2	623389	STEVE MOODY	AB	9	3	52.50%	226	480	47.08%	
3	614016	TOM MOFFAT	AB	4	8	52.50%	200	480	41.67%	
4	630130	DALE SQUIRES	AB	0	12	45.00%	172	480	35.83%	
MEN'S B										
1	614202	GORDON BUTTS	ВС	8	3	52.50%	145	440	32.95%	
2	670054	GARY LISTER	NB	7	4	42.50%	143	440	32.50%	
3	623379	BRUCE GRANDEL	AB	6	4	50.00%	136	400	34.00%	
4	614061	SANTE MICHELIN	ВС	5	5	45.00%	133	400	33.25%	
5	621577	RAY MADU	AB	3	7	40.00%	98	400	24.50%	
6	621685	IVAN CRERAR	AB	2	8	32.50%	111	400	27.75%	
				MEN'S C						
1	623386	SIDNEY AKER	AB	10	0	42.50%	117	400	29.25%	
2	614194	CLAYTON WHITE	ВС	6	4	35.00%	89	400	22.25%	
3	610738	PAUL ONYSCHTSCHUK	ВС	5	5	27.50%	79	400	19.75%	
4	630721	DARYL SQUIRES	SK	5	5	27.50%	75	400	18.75%	
5	621430	LOUIS BROUSSEAU	AB	4	6	27.50%	79	400	19.75%	
6	610648	JOE BRIETKOPF	ВС	0	0		0	0	#DIV/0!	
			<u> </u>	MEN'S L	<u>)</u>					
1	610061	ROBIN DEGRAFF	ВС	8	2	35.00%	71	400	17.75%	
2	623540	DARCY WILTSE	AB	7	3	32.50%	88	400	22.00%	
3	621033	DAVE BURROWS	AB	6	2	32.50%	65	322	20.19%	
4	623426	GEORGE LISTER	AB	6	4	30.00%	86	400	21.50%	
5	611237	DON MCSWAIN	ВС	3	7	20.00%	49	402	12.19%	
6	613613	BEN MACMULLEN	ВС	0	10	15.00%	32	400	8.00%	
,		•	<u>I</u>	MEN'S E	<u> </u>					
1	621394	WILLIAM STEVENSON	AB	9	1	40.00%	128	400	32.00%	
2	623565	KEVIN CUTHBERT	AB	7	3	42.50%	130	400	32.50%	
3	623469	STEVE LOCKHART	AB	6	4	40.00%	80	400	20.00%	
4	622840	MIKE HOLLEY	AB	5	5	37.50%	107	400	26.75%	
5	623440	CLIFF MILLER	AB	2	8	22.50%	64	400	16.00%	
6	630722	DEAN SQUIRES	AB	1	9	25.00%	65	400	16.25%	
	-			MEN'S F	·	-		-		
1	611468	SAM DEGRAFF	ВС	9	2	25.00%	84	440	19.09%	
2	623309	PETER SKIEHAR	AB	8	3	20.00%	49	440	11.14%	
3	631023	DANIEL SQUIRES	SK	6	4	20.00%	47	400	11.75%	
4	631036	DALE FINNIE (JR)	SK	6	4	10.00%	20	400	5.00%	
5	•	MICHAEL SMITH	BC	2	8	2.50%	7	400	1.75%	
	011000	TOTAL OF HELE				2.5070	•	100	2., 5 /0	

Western Canada Classic Aug. 9 & 10, 2014

SANCTIONED TOURNAMENT NUMBER - 62-14-019

WOMEN'S A

	<u>WOMEN'S A</u>										
1	621064	JANE CORDINGLEY	AB	9	3	80.00%	265	480	55.21%		
2	630663	CLARA ALLARD	SK	6	6	62.50%	245	480	51.04%		
3	610883	CAROL SKRODOLIS	ВС	6	6	67.50%	227	480	47.29%		
4	610306	ELYSE BRUNELLE	ВС	3	9	62.50%	225	480	46.88%		
WOMEN'S B											
1	612923	IDA BOSCHMAN	ВС	8	2	47.50%	154	400	38.50%		
2	610881	LORRAINE HUBICK	ВС	6	4	50.00%	153	400	38.25%		
3	630355	MICHELLE FEENEY	SK	5	5	55.00%	166	400	41.50%		
4	622821	IRENE NANNINGA	AB	5	5	47.50%	148	400	37.00%		
5	622879	THERESA LAFORCE	AB	3	2	52.50%	87	400	21.75%		
6	610062	CHERYL DEGRAFF	ВС	3	7	47.50%	118	400	29.50%		
			<u>W</u> (OMEN'S	<u> </u>						
1	622771	HILDA LAARZ	AB	9	1	42.50%	125	400	31.25%		
2	621431	JEAN BROUSSEAU	AB	8	2	37.50%	123	400	30.75%		
3	630362	MARGARET KEMP	SK	7	3	47.50%	128	400	32.00%		
4	610312	SUE BERTRAND	ВС	4	6	42.50%	105	400	26.25%		
5	611251	MARGARET ONYSCHTSCHI	ВС	1	9	35.00%	74	400	18.50%		
6	615061	PAT STEVENS	ВС	1	9	30.00%	65	400	16.25%		
	•		<u>W</u> (OMEN'S	S <u>D</u>						
1	623220	JEANNE CHENARD	AB	5	2	34.00%	87	350	24.86%		
2	622577	MARY HOLLEY	AB	4	3	36.00%	104	350	29.71%		
3	611467	JESSICA DEGRAFF	ВС	4	3	30.00%	88	350	25.14%		
4	630768	VELETA KLASSEN	SK	4	3	34.00%	88	350	25.14%		
5	615098	DALTON MOFFAT	ВС	3	4	46.00%	100	350	28.57%		
6	622915	DORIS WINFIELD	AB	3	4	26.00%	78	350	22.29%		
7	622126	ALICE SCHMIDT	AB	3	4	30.00%	77	350	22.00%		
8	623308	LINDA SKIEHAR	AB	2	5	22.00%	56	350	16.00%		
			<u>W</u> (OMEN'S	S E						
1	623450	JOAN MILLER	AB	7	0	30.00%	60	310	19.35%		
2	630543	LORETTA RICHMOND	SK	6	1	18.00%	28	310	9.03%		
3	622993	LINDA SPARKS	AB	5	2	16.00%	38	310	12.26%		
4	623434	GRACIE SYLVESTER	AB	4	3	22.50%	43	310	13.87%		
5	623378	ERNA DREGER	AB	3	4	14.00%	27	310	8.71%		
6	630171	DIANNE GALANDIE	SK	2	5	5.00%	6	310	1.94%		
				_	1						

AB

2.50%

1

160

0.63%

623523 EMILY STEVENSON

A Iberta $\,H\,$ orseshoe $\,P\,$ itchers $\,A\,$ ssociation

Western Canada Classic Aug. 9 & 10, 2014

SANCTIONED TOURNAMENT NUMBER - 62-14-019



WESTERN CANADA CLASSIC WINNERS



World Horseshoe Tournament

Hamburg, New York July 14 - 26, 2014 Alberta Players

<u>Place</u>	<u>Canstats</u>	<u>Player</u>	<u>Prov.</u>	<u>Won</u>	<u>Lost</u>	<u>H/G</u>	<u>Ringers</u>	<u>Shoes</u>	<u>Ringer%</u>	
	MEN'S B2									
13	623389	Steve Moody	AB	6	9		254	600	42.33%	
_		•	M	IEN'S K	2					
3	622840	Mike Holley	AB	12	4		166	640	25.94%	
			M	IEN'S L	2					
6	623426	George Lister	AB	10	5		112	600	18.67%	
			М	EN'S M	1					
9	621033	Dave Burrows	AB	7	8		143	600	23.83%	
		•	W	OMENS	iJ					
4	622577	Mary Holley	AB	11	4		131	600	21.83%	
	ELDERS I									
12	622829	Harry Kostiuk	AB	5	10		180	600	30.00%	

<u>Place</u>	<u>Canstats</u>	<u>Player</u>	<u>Prov.</u>	<u>Won</u>	<u>Lost</u>	<u>H/G</u>	<u>Ringers</u>	<u>Shoes</u>	<u>Ringer%</u>
			<u>30</u>	FT MEI	<u>V A 1</u>				
1	610534	JERRY MELISSA	ВС	11	3	75.00%	445	712	62.50%
2	622623	TERRY STEINKE	AB	10	4	80.00%	404	674	59.94%
3	621309	ALVIN NANNINGA	AB	9	5	79.41%	408	674	60.53%
4	622131	LYLE OLMSTEAD	AB	9	5	75.93%	392	672	58.33%
5	657513	JACK SNELL	ON	8	6	86.84%	352	670	52.54%
6	612104	MATT HONKANEN	ВС	7	7	70.59%	389	672	57.89%
7	623299	EGON SANDAU	AB	2	12	51.79%	289	656	44.05%
8	621393	ROSS STEVENSON	AB	0	0				
			30	FT MEN	V 42				
			<u>50</u>	<u> </u>	<u> </u>				
1	650647	JOHN JANSEN	ON	12	3	73.53%	348	662	52.57%
2	611512	JIM GRANT	ВС	10	5	59.09%	364	738	49.32%
3	622016	ROY SPELREM	AB	9	6	<i>55.17%</i>	313	716	43.72%
4	654474	BOB DELINE	ON	7	8	58.33%	276	684	40.35%
5	630357	JIM FEENEY	SK	6	9	62.50%	278	694	40.06%
6	611282	RAY JEROME	ВС	1	14	43.75%	257	754	34.08%
			<u>30</u>	FT ME	<u>N B</u>				
1	621067	DON COURVILLE	AB	11	3	60.00%	239	560	42.68%
2	615071	RON FLEET	ВС	10	4	55.00%	248	560	44.29%
3	618032	RICHARD STEVENS	ВС	10	4	50.00%	238	560	42.50%
4	623339	CHARLEY WHATLEY	AB	10	4	57.50%	219	560	39.11%
5	613287	DAN COFFIN	ВС	7	7	45.00%	179	560	31.96%
6	630030	GLEN RAYNER	SK	6	8	52.50%	202	560	36.07%
7	613605	GUY CHAISSON	ВС	2	12	32.50%	122	560	21.79%
			<u>30</u>	FT ME	<u>N C</u>				
1	622916	IOHN WINFIELD	AB	11	3	42.50%	183	560	32.68%
2	630766	PETER HARBARUK	SK	10	4	47.50%	201	560	35.89%
3	615081	RON DUMONT	BC	9	5	57.50%	199	560	35.54%
4	611289	BOB BARKER	BC	9	5	45.00%	163	560	29.11%
5	630289	KEN WHITE	SK	6	8	50.00%	181	560	32.32%
6	623221	NOEL CHENARD	AB	6	8	47.50%	181	560	32.32%
7	622829	HARRY KOSTIUK	AB	5	9	35.00%	181	560	32.32%
8	622878	ROGER LAFORCE	AB	0	0	- 10			12

<u>Place</u>	<u>Canstats</u>	<u>Player</u>	<u>Prov.</u>	<u>Won</u>	<u>Lost</u>	<u>H/G</u>	<u>Ringers</u>	<u>Shoes</u>	<u>Ringer%</u>
				FT ME	<u>N D</u>				
1	670044	PAUL RAM	NB	14	0	55.00%	221	564	39.18%
2	630390	STEWART LAWRENCE	SK	11	3	52.50%	190	564	33.69%
3	610527	IRVINE THORPE	ВС	9	5	45.00%	135	560	24.11%
4	623333	LARRY CHREST	AB	7	7	37.50%	165	560	29.46%
5	630172	DEAN GALANDIE	SK	7	7	37.50%	138	560	24.64%
6	610221	ARCHIE RADOWITS	ВС	3	11	37.50%	129	560	23.04%
7	612230	BOB PRICE	ВС	3	11	35.00%	119	560	21.25%
8	630623	GERALD FROSTAD	SK	2	12	32.50%	107	560	19.11%
			30	FT ME	N E				
1	615054	RICK HOBDAY	ВС	13	2	40.00%	164	600	27.33%
2	623427	VERN KOENIG	AB	10	5	40.00%	184	600	30.67%
3	622920	EUGENE DOMSHY	AB	10	5	32.50%	146	600	24.33%
4	612137	MARCEL PINETTE	ВС	6	9	32.50%	122	600	20.33%
5	614811	TED PETERS	ВС	3	12	27.50%	106	600	17.67%
6	613422	ALBERT HELLYER	ВС	3	12	27.50%	105	600	17.50%
			<u>30</u>	FT ME	N F				
1	623531	EMVIE ANTONIO	AB	10	4	25.00%	107	560	19.11%
2	623463	LEO CONINX	AB	9	5	45.00%	117	564	20.74%
3	623305	WIES VALCKX	AB	9	5	25.00%	105	564	18.62%
4	612921	HERB BOSCHMAN	ВС	9	5	27.50%	96	560	17.14%
5	610880	FRANK HUBICK	ВС	9	5	22.50%	74	560	13.21%
6	623536	CORNELIUS TAKS	AB	8	6	30.00%	108	560	19.29%
7	614097	WAYNE HODGINS	ВС	1	3	17.50%	15	160	9.38%
				MEN'S	4				
1	630148	COLIN FINNIE	SK	15	0	79.17%	385	598	64.38%
2	623389	STEVE MOODY	AB	10	5	59.62%	329	702	46.87%
3	650210	STAN LEIS	ON	8	7	58.33%	338	728	46.43%
4	614016	TOM MOFFAT	ВС	7	8	58.33%	317	716	44.27%
5	630130	DALE SQUIRES	SK	5	10	55.77%	261	694	37.61%
				MEN'S	<u>B</u>				
1	614202	GORDON BUTTS	ВС	12	2	52.50%	214	560	38.21%
2	614061	SANTE MICHELIN	ВС	10	4	42.50%	180	560	32.14%
3	614992	JACK DABNEY	AB	9	5	52.50%	185	560	33.04%
4	670054	GARY LISTER	NB	8	6	42.50%	189	560	33.75%
5	623386	SIDNEY AKER	AB	8	6	47.50%	163	560	29.11%
6	621685	IVAN CRERAR	AB	4	10	35.00%	134	560	23.93%
7	621577	RAY MADU	AB	3	11	37.50%	120	560	21.43%
8	610738	PAUL ONYSCHTSCHUK	ВС	2	12	32.50%	123	560	21.96%

<u>Place</u>	<u>Canstats</u>	<u>Player</u>	<u>Prov.</u>	<u>Won</u>	<u>Lost</u>	<u>H/G</u>	<u>Ringers</u>	<u>Shoes</u>	<u>Ringer%</u>
				MEN'S	<u>C</u>				
1	621033	DAVE BURROWS	AB	11	3	42.50%	148	560	26.43%
2	623565	KEVIN CUTHBERT	AB	10	4	42.50%	162	560	28.93%
3	613306	VINCE HERKEL	ВС	8	6	37.50%	126	560	22.50%
4	623426	GEORGE LISTER	AB	8	6	37.50%	125	560	22.32%
5	614194	CLAYTON WHITE	ВС	8	6	30.00%	123	560	21.96%
6	630721	DARYL SQUIRES	SK	7	7	30.00%	117	560	20.89%
7	621430	LOUIS BROUSSEAU	AB	4	10	30.00%	105	<i>560</i>	18.75%
8	623459	DOUG SHERK	AB	0	0				
				MEN'S I	<u>D</u>				
1	621394	WILLIAM STEVENSON	AB	11	3	35.00%	136	560	24.29%
2	622480	DAVID KILBOURN	AB	8	6	30.00%	113	<i>560</i>	20.18%
3	623439	RAY PREVOST	AB	8	6	35.00%	105	<i>560</i>	18.75%
4	623540	DARCY WILTSE	AB	8	6	30.00%	104	<i>572</i>	18.18%
5	630722	DEAN SQUIRES	SK	7	7	27.50%	89	<i>560</i>	15.89%
6	670309	MARTIN SOUCY	ON	6	8	30.00%	106	<i>560</i>	18.93%
7	651077	BOB JR DELINE	ON	4	10	22.50%	79	<i>560</i>	14.11%
8	613613	BEN MACMULLAN	BC	4	10	25.00%	60	<i>572</i>	10.49%
				MEN'S	<u>E</u>				
1	622840	MIKE HOLLEY	AB	14	1	40.00%	137	600	22.83%
2	658514	RALPH KOOPMANS	ON	12	3	32.50%	142	600	23.67%
3	670500	ROBERT YOUNG	NB	7	8	27.50%	82	600	13.67%
4	612233	JIM HARROLD	BC	7	8	17.50%	63	600	10.50%
5	611237	DON MCSWAIN	BC	5	10	17.50%	43	600	7.17%
				MEN'S	<u>F</u>				
1	623440	CLIFF MILLER	AB	11	4	35.00%	112	600	18.67%
2	611468	SAM DEGRAFF	ВС	10	5	35.00%	118	600	19.67%
3	623309	PETER SKIEHAR	AB	9	6	20.00%	56	600	9.33%
4	631023	DANIEL SQUIRES	SK	6	9	22.50%	77	600	12.83%
5	670809	JASON RIDEOUT	NB	6	9	25.00%	50	600	8.33%
6	631039	DALE FINNIE (JR)	SK	3	12	17.50%	45	600	7.50%
			<u>1</u>	PEE WE	<u>E</u>				
1	615098	DALTON MOFFAT	ВС	10	0	43.75%	99	320	30.94%
2	631025	BRAYDEN CHRISTENSEN	SK	7	3	12.50%	20	328	6.10%
3	631026	GARRETT CHRISTENSEN	SK	5	5	6.25%	5	320	1.56%
4	623504	KADE NELSON	AB	3	7	6.25%	8	320	2.50%
5	623523	EMILY STEVENSON	AB	3	7	6.25%	6	320	1.88%
6	623503	JASE NELSON	AB	2	8	9.38%	11	328	3.35%

<u>Place</u>	<u>Canstats</u>	<u>Player</u>	<u>Prov.</u>	<u>Won</u>	<u>Lost</u>	<u>H/G</u>	<u>Ringers</u>	<u>Shoes</u>	<u>Ringer%</u>
			<u>SENI</u>	OR LAL	DIES A				
1	657514	LIA SNELL	ON	12	3	79.17%	295	606	48.68%
2	612923	IDA BOSCHMAN	ВС	9	6	60.53%	259	668	38.77%
3	630355	MICHELLE FEENEY	SK	9	6	53.13%	256	694	36.89%
4	622879	THERESA LAFORCE	AB	0	0				
			<u>W</u>	OMEN'.	<u>S A</u>				-
1	621064	JANE CORDINGLEY	AB	11	5	74.07%	465	790	58.86%
2	610306	ELYSE BRUNELLE	ВС	10	6	65.38%	447	826	54.12%
3	615099	LINDSAY HODGINS	ВС	9	6	83.33%	453	724	62.57%
4	621217	MYRNA KISSICK	AB	6	9	70.59%	392	732	53.55%
5	630663	CLARA ALLARD	SK	6	9	67.50%	457	752	60.77%
6	610883	CAROL SKRODOLIS	ВС	4	11	61.29%	387	740	52.30%
			<u>W</u>	OMEN'	<u>S B</u>				_
1	622821	IRENE NANNINGA	AB	13	2	47.50%	205	600	34.17%
2	621431	JEAN BROUSSEAU	AB	9	6	40.00%	165	600	27.50%
3	630362	MARGARET KEMP	SK	7	8	55.00%	195	600	32.50%
4	610881	LORRAINE HUBICK	ВС	7	8	35.00%	172	600	28.67%
5	630121	TAMMY CHRISTENSEN	SK	5	10	47.50%	166	600	27.67%
6	610501	NICOLE DAGNEY (JR)	ВС	4	11	40.00%	132	600	22.00%
			<u>W</u>	OMEN'	<u>'S C</u>				_
1	659688	BETTY DURHAM	ON	13	1	40.00%	170	560	30.36%
2	615061	PAT STEVENS	ВС	9	5	37.50%	152	560	27.14%
3	622771	HILDA LAARZ	AB	8	6	45.00%	156	564	27.66%
4	651078	CATHY DELINE	ON	7	7	37.50%	151	560	26.96%
5	610312	SUE BERTRAND	ВС	7	7	45.00%	145	560	25.89%
6	623220	JEANNE CHENARD	AB	7	7	37.50%	134	564	23.76%
7	659143	PEGGY CARL	ON	4	10	32.50%	146	560	26.07%
8	611251	MARGARET ONYSCHTSCH	ВС	1	13	30.00%	94	560	16.79%
			<u> W</u>	OMEN'.	<u>S D</u>				
1	630768	VELETA KLASSEN	SK	12	3	40.00%	156	600	26.00%
2	623308	LINDA SKIEHAR	AB	11	4	42.50%	154	600	25.67%
3	622577	MARY HOLLEY	AB	11	4	37.50%	137	600	22.83%
4	622126	ALICE SCHMIDT	AB	6	9	27.50%	91	600	15.17%
5	622915	AB	5	10	30.00%	107	600	17.83%	
6	622449	WINNONA KILBOURN	AB	0	15	20.00%	64	600	10.67%

SANCTIONED TOURNAMENT NUMBER - 62-14-020

<u>Place</u>	<u>Canstats</u>	<u>Player</u>	<u>Prov.</u>	<u>Won</u>	<u>Lost</u>	<u>H/G</u>	<u>Ringers</u>	<u>Shoes</u>	<u>Ringer%</u>
			<u>W</u>	OMEN'	<u>S E</u>				
1	622993	LINDA SPARKS	AB	12	4	30.00%	97	640	15.16%
2	659695	HELEN NATTRESS	ON	10	5	30.00%	122	600	20.33%
3	623450	JOAN MILLER	AB	10	5	32.50%	107	604	17.72%
4	623508	GAIL AKER	AB	9	5	25.00%	72	560	12.86%
5	623434	GRACIE SYLVESTER	AB	8	6	22.50%	73	560	13.04%
6	623378	ERNA DREGER	AB	7	7	20.00%	55	564	9.75%
7	611848	DOROTHY HARROLD	ВС	0	13	17.50%	40	560	7.14%
8	630171	DIANNE GALANDIE	SK	1	13	12.50%	19	560	3.39%

134 ALBERTA PLAYERS



Horseshoe Canada Hall of Fame Inductee

This year's inductee into the Horseshoe Canada Hall of Fame in the category of female pitcher is a very well-known sport figure in both the world of horseshoe pitching and curling. She has participated in local, provincial, national and international competitions winning at all levels. She was instrumental in forming local and provincial clubs and associations. She has been inducted into the Alberta Horseshoe Pitching Hall of Fame in 1994.

She was introduced to the sport of horseshoe pitching and initially she had to be persuaded, coerced and cajoled into pitching, but it didn't take those doing the persuading, coercing or cajoling very long to figure out that they had found a natural and she was soon beating all of them.

She managed to reach this high level of competition in horseshoe pitching while at the same time she was reaching quite a high level in competitive curling, a feat that I find not only remarkable, but downright scary. Totally different disciplines and totally different dynamics make for strange bedfellows.

I would like to have you help me welcome and congratulate this year's recipient of the Horseshoe Canada Hall of Fame Female Pitcher Margaret Johns from Grand Prairie, Alberta.





Kay McKay receives her Hall Of Fame crest for 2013.

A Iberta H orseshoe P itchers A ssociation Alberta Open August 23, 2014

1 623379 Bruce Grandel AB 9 3 50.00% 185 480 38.54%	<u>Place</u>	<u>Canstats</u>	<u>Plaver</u>	Prov.	<u>Won</u>	<u>Lost</u>	<u>H/G</u>	<u>Ringers</u>	<u>Shoes</u>	Ringer%
The content of the									· 	
2	1	623379	Bruce Grandel	_		3	50.00%	185	480	38.54%
3				_						
A 622480 David Kilbourn AB 2 10 32.50% 104 480 21.67% MIXED - CLASS "L"										
MIXED - CLASS "A" 1 621309 Alvin Nanninga AB B 4 72.50% 296 480 61.67% 2 621064 Jane Cordingley AB 7 5 65.00% 258 480 53.75% 3 623389 Steve Moody (40') AB 5 7 67.50% 245 480 51.04% 4 621217 Myrna Kissick AB 4 8 60.00% 233 480 48.54% MIXED - CLASS "B" 1 622879 Theresa LaForce AB 8 2 60.00% 202 404 50.00% 2 622821 Irene Nanninga AB 6 4 60.00% 136 400 46.50% 3 623339 Charley Whatley AB 6 4 45.45% 158 404 39.11% 4 622829 Harry Kostiuk AB 5 5 50.00% 161 400 40.25% 6 623354 Paul DeGagne AB 3 7 47.50% 146 400 36.50% 6 623387 Dick Foster AB 2 8 37.50% 113 400 28.25% MIXED - CLASS "C" MIXED - CLASS "C" MIXED - CLASS "C" 1 621685 Ivan Crerar (30') AB 8 2 50.00% 124 400 30.25% 2 622878 Roger LaForce AB 6 4 42.50% 124 400 30.25% 3 622577 Mary Holley AB 6 4 42.50% 124 400 30.25% 5 621803 Joe Reichert AB 3 7 37.50% 85 400 21.25% 6 621062 Don Cookson AB 2 8 42.50% 106 400 26.50% 5 621803 Joe Reichert AB 3 7 37.50% 85 400 21.25% 6 621062 Don Cookson AB 2 8 42.50% 106 400 26.50% 106			Ž							
2 621064 Jane Cordingley AB 7 5 65.00% 258 480 53.75% 3 623389 Steve Moody (40') AB 5 7 67.50% 245 480 51.04% 4 621217 Myrna Kissick AB 4 8 60.00% 233 480 48.54% MIXED - CLASS "B" 1 622879 Theresa LaForce AB 8 2 60.00% 202 404 50.00% 2 622821 Irene Nanninga AB 6 4 60.00% 186 400 46.50% 4 622829 Harry Kostiuk AB 5 5 50.00% 161 400 40.25% 5 623337 Dick Foster AB 3 7 47.50% 146 400 36.50% 6 623387 Dick Foster AB 8 2 50.00% 154 400 36.50% 7 1 621685 Ivan Crerar (30') AB 8 2 50.00% 154 400 31.00% 7 6 623128 Noel Peterson AB 6 4 42.50% 124 400 30.25% 4 623128 Noel Peterson AB 5 5 42.50% 102 400 25.50% 5 621803 Joe Reichert AB 3 7 37.50% 85 400 21.25% MIXED - CLASS "C" 1 622533 Cindy Ekkel AB 5 5 42.50% 106 400 26.50% MIXED - CLASS "D" 1 622353 Cindy Ekkel AB 8 1 24.00% 82 450 18.22% 2 623450 Joan Miller AB 7 2 30.00% 89 440 20.23% 4 623128 Ray Prevost AB 2 6 32.00% 80 390 20.51% 5 622449 Winnona Kilbourn AB 8 4 35.00% 80 390 20.51% 5 622459 Winnona Kilbourn AB 8 4 35.00% 101 480 21.04% 3 623511 Alfred Hansen AB 8 4 35.00% 84 440 19.09% 5 622450 Carelius Taks AB 8 4 35.00% 84 440 19.09% 6 623337 George Beutler AB 3 7 75.50% 54 400 13.50% 6 623576 Carenee Sanderman AB 7 3 75.50% 14 400 3.50% 6 623576 Audrey Taks AB 2 8 10.00% 18 400 45.50% 6 623576 Audrey Taks AB 2 8 10.00% 18 400 45.50% 7 6 623576 Audrey Taks AB 2 8 10.00% 18 400 45.50% 7 6 623576 Audrey Taks AB 2 8 10.00% 18 400 45.50% 8 6 6 6 6 6 6 6 6 6	L			1	- CLAS.	S "A"		<u> </u>		
2 621064 Jane Cordingley AB 7 5 65.00% 258 480 53.75% 3 623389 Steve Moody (40') AB 5 7 67.50% 245 480 51.04% 4 621217 Myrna Kissick AB 4 8 60.00% 233 480 48.54% MIXED - CLASS "B" 1 622879 Theresa LaForce AB 8 2 60.00% 202 404 50.00% 2 622821 Irene Nanninga AB 6 4 60.00% 186 400 46.50% 4 622829 Harry Kostiuk AB 5 5 50.00% 161 400 40.25% 5 623337 Dick Foster AB 3 7 47.50% 146 400 36.50% 6 623387 Dick Foster AB 8 2 50.00% 154 400 36.50% 7 1 621685 Ivan Crerar (30') AB 8 2 50.00% 154 400 31.00% 7 6 623128 Noel Peterson AB 6 4 42.50% 124 400 30.25% 4 623128 Noel Peterson AB 5 5 42.50% 102 400 25.50% 5 621803 Joe Reichert AB 3 7 37.50% 85 400 21.25% MIXED - CLASS "C" 1 622533 Cindy Ekkel AB 5 5 42.50% 106 400 26.50% MIXED - CLASS "D" 1 622353 Cindy Ekkel AB 8 1 24.00% 82 450 18.22% 2 623450 Joan Miller AB 7 2 30.00% 89 440 20.23% 4 623128 Ray Prevost AB 2 6 32.00% 80 390 20.51% 5 622449 Winnona Kilbourn AB 8 4 35.00% 80 390 20.51% 5 622459 Winnona Kilbourn AB 8 4 35.00% 101 480 21.04% 3 623511 Alfred Hansen AB 8 4 35.00% 84 440 19.09% 5 622450 Carelius Taks AB 8 4 35.00% 84 440 19.09% 6 623337 George Beutler AB 3 7 75.50% 54 400 13.50% 6 623576 Carenee Sanderman AB 7 3 75.50% 14 400 3.50% 6 623576 Audrey Taks AB 2 8 10.00% 18 400 45.50% 6 623576 Audrey Taks AB 2 8 10.00% 18 400 45.50% 7 6 623576 Audrey Taks AB 2 8 10.00% 18 400 45.50% 7 6 623576 Audrey Taks AB 2 8 10.00% 18 400 45.50% 8 6 6 6 6 6 6 6 6 6	1	621309	Alvin Nanninaa	AB	8	4	72.50%	296	480	61.67%
3 623389 Steve Moody (40') AB 5 7 67.50% 245 480 51.04% 4 621217 Myrna Kissick AB 4 8 60.00% 233 480 48.54% MIXED - CLASS "B" 1 622879 Theresa LaForce AB 8 2 60.00% 202 404 50.00% 3 623339 Charley Whatley AB 6 4 60.00% 136 400 46.50% 3 623339 Charley Whatley AB 6 4 45.45% 158 404 39.11% 4 622829 Harry Kostiuk AB 5 5 50.00% 161 400 40.25% 5 623354 Paul DeGagne AB 3 7 47.50% 146 400 36.50% 6 623387 Dick Foster AB 2 8 37.50% 113 400 28.25% MIXED - CLASS "C" 1 621685 Ivan Crerar (30') AB 8 2 50.00% 154 400 31.00% 3 622577 Mary Holley AB 6 4 42.50% 124 400 31.00% 3 622577 Mary Holley AB 6 4 42.50% 124 400 30.25% 4 623128 Noel Peterson AB 5 5 42.50% 102 400 25.50% 5 621803 Joe Reichert AB 3 7 37.50% 85 400 21.25% 6 621062 Don Cookson AB 2 8 42.50% 106 400 26.50% MIXED - CLASS "D" 1 622553 Cindy Ekkel AB 8 1 24.00% 82 450 18.22% 6 623349 Ray Prevost AB 2 6 32.00% 80 390 20.51% 5 622449 Winnona Kilbourn AB 0 8 4.00% 35 390 8.97% MIXED - CLASS "E" 1 623531 Lafred Hansen AB 8 4 4 30.00% 75 390 19.23% 4 623335 Cornelius Taks AB 8 4 35.00% 54 400 13.50% 5 622449 Winnona Kilbourn AB 0 8 4.00% 35 390 8.97% MIXED - CLASS "E" 1 623537 Stuart Little AB 9 2 35.00% 82 440 18.64% 5 622556 Clarence Sanderman AB 7 3 7.50% 18 400 4.50% 5 623576 Audrey Taks AB 2 8 10.00% 18 400 4.50% 5 623576 Audrey Taks AB 2 8 10.00% 18 400 4.50% 6 623576 Audrey Taks AB 2 8 10.00% 18 400 4.50% 5 623576 Audrey Taks AB 2 8 10.00% 18 400 4.50% 5 623576 Audrey Taks A			· ·					-		
MIXED - CLASS "B"	3		<u> </u>	AB	5	7		245	480	
1 622879 Theresa LaForce AB 8 2 60.00% 202 404 50.00% 2 622821 Irene Nanninga AB 6 4 60.00% 186 400 46.50% 3 623339 Charley Whatley AB 6 4 45.45% 158 404 39.11% 4 622829 Harry Kostiuk AB 5 5 50.00% 161 400 40.25% 5 623354 Paul DeGagne AB 3 7 47.50% 146 400 36.50% 6 623387 Dick Foster AB 2 8 37.50% 113 400 28.25% MIXED - CLASS "C"	4	621217	Myrna Kissick	AB	4	8	60.00%	233	480	48.54%
2 622821 Irene Nanninga AB 6 4 60.00% 186 400 46.50% 3 623339 Charley Whatley AB 6 4 45.45% 158 404 39.11% 4 622829 Harry Kostiuk AB 5 5 50.00% 161 400 40.25% 5 623354 Paul DeGagne AB 3 7 47.50% 146 400 36.50% 6 623387 Dick Foster AB 2 8 37.50% 113 400 28.25%				MIXED	- CLAS	S "B"				
3 623339 Charley Whatley AB 6 4 45.45% 158 404 39.11% 4 622829 Harry Kostiuk AB 5 5 50.00% 161 400 40.25% 5 623354 Paul DeGagne AB 3 7 47.50% 146 400 40.25% 6 623387 Dick Foster AB 2 8 37.50% 113 400 28.25% MIXED - CLASS "C"	1	622879	Theresa LaForce	AB	8	2	60.00%	202	404	50.00%
4 622829 Harry Kostiuk AB 5 5 50.00% 161 400 40.25% 5 623354 Paul DeGagne AB 3 7 47.50% 146 400 36.50% 6 623387 Dick Foster AB 2 8 37.50% 113 400 28.25%	2	622821	Irene Nanninga	AB	6	4	60.00%	186	400	46.50%
5 623354 Paul DeGagne AB 3 7 47.50% 146 400 36.50% 6 623387 Dick Foster AB 2 8 37.50% 113 400 28.25% MIXED - CLASS "C" 1 621685 Ivan Crerar (30") AB 8 2 50.00% 154 400 38.50% 2 622878 Roger LaForce AB 6 4 42.50% 124 400 31.00% 3 622577 Mary Holley AB 6 4 35.00% 121 400 30.25% 4 623128 Noel Peterson AB 5 5 42.50% 102 400 25.50% 5 621803 Joe Reichert AB 3 7 37.50% 85 400 21.25% 6 621062 Don Cookson AB 2 8 42.50% 106 400 26.50% ***ROWARD REAR ART ART	3	623339	Charley Whatley	AB	6	4	45.45%	158	404	39.11%
MIXED - CLASS "C"	4	622829	Harry Kostiuk	AB	5	5	50.00%	161	400	40.25%
MIXED - CLASS "C"	5	623354	Paul DeGagne	AB	3	7	47.50%	146	400	36.50%
1 621685 Ivan Crerar (30') AB 8 2 50.00% 154 400 38.50% 2 622878 Roger LaForce AB 6 4 42.50% 124 400 31.00% 3 622577 Mary Holley AB 6 4 35.00% 121 400 30.25% 4 623128 Noel Peterson AB 5 5 42.50% 102 400 25.50% 5 621803 Joe Reichert AB 3 7 37.50% 85 400 21.25% 6 621062 Don Cookson AB 2 8 42.50% 106 400 26.50% MIXED - CLASS "D"	6	623387	Dick Foster	AB	2	8	37.50%	113	400	28.25%
2 622878 Roger LaForce AB 6 4 42.50% 124 400 31.00% 3 622577 Mary Holley AB 6 4 35.00% 121 400 30.25% 4 623128 Noel Peterson AB 5 5 42.50% 102 400 25.50% 5 621803 Joe Reichert AB 3 7 37.50% 85 400 21.25% 6 621062 Don Cookson AB 2 8 42.50% 106 400 26.50%				<u>MIXEL</u>	- CLAS	<u>s "c"</u>				
3 622577 Mary Holley AB 6 4 35.00% 121 400 30.25% 4 623128 Noel Peterson AB 5 5 42.50% 102 400 25.50% 5 621803 Joe Reichert AB 3 7 37.50% 85 400 21.25% 6 621062 Don Cookson AB 2 8 42.50% 106 400 26.50%	1	621685	Ivan Crerar (30')	AB	8	2	50.00%	154	400	38.50%
4 623128 Noel Peterson AB 5 5 42.50% 102 400 25.50% 5 621803 Joe Reichert AB 3 7 37.50% 85 400 21.25% 6 621062 Don Cookson AB 2 8 42.50% 106 400 26.50% MIXED - CLASS "D" 1 622553 Cindy Ekkel AB 8 1 24.00% 82 450 18.22% 2 623450 Joan Miller AB 7 2 30.00% 89 440 20.23% 3 623531 Emvie Antonio AB 4 4 30.00% 89 440 20.23% 4 623439 Ray Prevost AB 4 4 30.00% 80 390 20.51% 5 622449 Winnona Kilbourn AB 8 3 35.00% 90 440 20.45% 2 623511 <t< td=""><td>2</td><td>622878</td><td>Roger LaForce</td><td>AB</td><td>6</td><td>4</td><td>42.50%</td><td>124</td><td>400</td><td>31.00%</td></t<>	2	622878	Roger LaForce	AB	6	4	42.50%	124	400	31.00%
5 621803 Joe Reichert AB 3 7 37.50% 85 400 21.25% 6 621062 Don Cookson AB 2 8 42.50% 106 400 26.50% MIXED - CLASS "D" 1 622553 Cindy Ekkel AB 8 1 24.00% 82 450 18.22% 2 623450 Joan Miller AB 7 2 30.00% 89 440 20.23% 3 623531 Emvie Antonio AB 4 4 30.00% 75 390 19.23% 4 623439 Ray Prevost AB 2 6 32.00% 80 390 20.51% 5 622449 Winnona Kilbourn AB 0 8 14.00% 35 390 8.97% MIXED - CLASS "E" 1 623511 Alfred Hansen AB 8 3 35.00% 90 440 20.45%	3	622577	Mary Holley	AB	6	4	35.00%	121	400	30.25%
AB 2 8 42.50% 106 400 26.50% MIXED - CLASS "D"	4	623128	Noel Peterson	AB	5	5	42.50%	102	400	25.50%
MIXED - CLASS "D"	5	621803	Joe Reichert	AB	3	7	37.50%	85	400	21.25%
1 622553 Cindy Ekkel AB 8 1 24.00% 82 450 18.22% 2 623450 Joan Miller AB 7 2 30.00% 89 440 20.23% 3 623531 Emvie Antonio AB 4 4 30.00% 75 390 19.23% 4 623439 Ray Prevost AB 2 6 32.00% 80 390 20.51% 5 622449 Winnona Kilbourn AB 0 8 14.00% 35 390 8.97% MIXED - CLASS "E" 1 623511 Alfred Hansen AB 8 3 35.00% 90 440 20.45% 2 623536 Cornelius Taks AB 8 4 35.00% 101 480 21.04% 3 623440 Cliff Miller AB 7 4 30.00% 84 440 19.09% 4 623305 <	6	621062	Don Cookson	AB	2	8	42.50%	106	400	26.50%
2 623450 Joan Miller AB 7 2 30.00% 89 440 20.23% 3 623531 Emvie Antonio AB 4 4 30.00% 75 390 19.23% 4 623439 Ray Prevost AB 2 6 32.00% 80 390 20.51% 5 622449 Winnona Kilbourn AB 0 8 14.00% 35 390 8.97% MIXED - CLASS "E" 1 623511 Alfred Hansen AB 8 3 35.00% 90 440 20.45% 2 623536 Cornelius Taks AB 8 4 35.00% 101 480 21.04% 3 623440 Cliff Miller AB 7 4 30.00% 84 440 19.09% 4 623305 Wies Valckx AB 3 7 22.50% 57 400 14.25% 5 622749 Clarence Hoffman AB 3 7 17.50% 39				<u>MIXED</u>	- CLAS	S "D"				
3 623531 Emvie Antonio AB 4 4 30.00% 75 390 19.23% 4 623439 Ray Prevost AB 2 6 32.00% 80 390 20.51% MIXED - CLASS "E" 1 623449 Winnona Kilbourn AB 0 8 14.00% 35 390 8.97% MIXED - CLASS "E" 1 623511 Alfred Hansen AB 8 3 35.00% 90 440 20.45% 2 623536 Cornelius Taks AB 8 4 35.00% 101 480 21.04% 3 623440 Cliff Miller AB 7 4 30.00% 84 440 19.09% 4 623305 Wies Valckx AB 3 7 22.50% 57 400 14.25% 5 622749 Clarence Hoffman AB 3 7 17.50% 39 400 9.75%	1	622553	Cindy Ekkel	AB	8	1	24.00%	82	450	18.22%
4 623439 Ray Prevost AB 2 6 32.00% 80 390 20.51% 5 622449 Winnona Kilbourn AB 0 8 14.00% 35 390 8.97% MIXED - CLASS "E" 1 623511 Alfred Hansen AB 8 3 35.00% 90 440 20.45% 2 623536 Cornelius Taks AB 8 4 35.00% 101 480 21.04% 3 623440 Cliff Miller AB 7 4 30.00% 84 440 19.09% 4 623305 Wies Valckx AB 3 7 22.50% 57 400 14.25% 5 622749 Clarence Hoffman AB 3 7 25.00% 54 400 13.50% 6 623337 George Beutler AB 3 7 17.50% 39 400 9.75% 1 623568	2	623450	Joan Miller	AB	7	2	30.00%	89	440	
5 622449 Winnona Kilbourn AB 0 8 14.00% 35 390 8.97% MIXED - CLASS "E" 1 623511 Alfred Hansen AB 8 3 35.00% 90 440 20.45% 2 623536 Cornelius Taks AB 8 4 35.00% 101 480 21.04% 3 623440 Cliff Miller AB 7 4 30.00% 84 440 19.09% 4 623305 Wies Valckx AB 3 7 22.50% 57 400 14.25% 5 622749 Clarence Hoffman AB 3 7 25.00% 54 400 13.50% 6 623337 George Beutler AB 3 7 17.50% 39 400 9.75% MIXED - CLASS "F" 1 623537 Stuart Little AB 9 2 35.00% 82 440 18.64% <t< td=""><td>3</td><td>623531</td><td>Emvie Antonio</td><td>AB</td><td>4</td><td>4</td><td>30.00%</td><td><i>75</i></td><td>390</td><td>19.23%</td></t<>	3	623531	Emvie Antonio	AB	4	4	30.00%	<i>75</i>	390	19.23%
5 622449 Winnona Kilbourn AB 0 8 14.00% 35 390 8.97% MIXED - CLASS "E" 1 623511 Alfred Hansen AB 8 3 35.00% 90 440 20.45% 2 623536 Cornelius Taks AB 8 4 35.00% 101 480 21.04% 3 623440 Cliff Miller AB 7 4 30.00% 84 440 19.09% 4 623305 Wies Valckx AB 3 7 22.50% 57 400 14.25% 5 622749 Clarence Hoffman AB 3 7 25.00% 54 400 13.50% 6 623337 George Beutler AB 3 7 17.50% 39 400 9.75% MIXED - CLASS "F" 1 623537 Stuart Little AB 9 2 35.00% 82 440 18.64% <t< td=""><td>4</td><td>623439</td><td>Ray Prevost</td><td>AB</td><td>2</td><td>6</td><td>32.00%</td><td>80</td><td>390</td><td>20.51%</td></t<>	4	623439	Ray Prevost	AB	2	6	32.00%	80	390	20.51%
MIXED - CLASS "E" 1 623511 Alfred Hansen AB 8 3 35.00% 90 440 20.45% 2 623536 Cornelius Taks AB 8 4 35.00% 101 480 21.04% 3 623440 Cliff Miller AB 7 4 30.00% 84 440 19.09% 4 623305 Wies Valckx AB 3 7 22.50% 57 400 14.25% 5 622749 Clarence Hoffman AB 3 7 25.00% 54 400 13.50% 6 623337 George Beutler AB 3 7 17.50% 39 400 9.75% MIXED - CLASS "F" 1 623537 Stuart Little AB 9 2 35.00% 82 440 18.64% 2 623568 Clarence Sanderman AB 8 3 15.00% 26 440 5.91% <td>5</td> <td></td> <td></td> <td>AB</td> <td></td> <td>8</td> <td></td> <td></td> <td></td> <td></td>	5			AB		8				
2 623536 Cornelius Taks AB 8 4 35.00% 101 480 21.04% 3 623440 Cliff Miller AB 7 4 30.00% 84 440 19.09% 4 623305 Wies Valckx AB 3 7 22.50% 57 400 14.25% 5 622749 Clarence Hoffman AB 3 7 25.00% 54 400 13.50% 6 623337 George Beutler AB 3 7 17.50% 39 400 9.75% MIXED - CLASS "F" 1 623537 Stuart Little AB 9 2 35.00% 82 440 18.64% 2 623568 Clarence Sanderman AB 8 3 15.00% 26 440 5.91% 3 623567 Elaine Sanderman AB 7 3 7.50% 14 400 3.50% 4 622554 Harry Ekkel AB 5 5 25.00% 46 400 11.50%<				MIXEL	- CLAS	S "E"				
2 623536 Cornelius Taks AB 8 4 35.00% 101 480 21.04% 3 623440 Cliff Miller AB 7 4 30.00% 84 440 19.09% 4 623305 Wies Valckx AB 3 7 22.50% 57 400 14.25% 5 622749 Clarence Hoffman AB 3 7 25.00% 54 400 13.50% 6 623337 George Beutler AB 3 7 17.50% 39 400 9.75% MIXED - CLASS "F" 1 623537 Stuart Little AB 9 2 35.00% 82 440 18.64% 2 623568 Clarence Sanderman AB 8 3 15.00% 26 440 5.91% 3 623567 Elaine Sanderman AB 7 3 7.50% 14 400 3.50% 4 622554 Harry Ekkel AB 5 5 25.00% 46 400 11.50%<	1	623511	Alfred Hansen	AB	8	3	35.00%	90	440	20.45%
3 623440 Cliff Miller AB 7 4 30.00% 84 440 19.09% 4 623305 Wies Valckx AB 3 7 22.50% 57 400 14.25% 5 622749 Clarence Hoffman AB 3 7 25.00% 54 400 13.50% 6 623337 George Beutler AB 3 7 17.50% 39 400 9.75% MIXED - CLASS "F" 1 623537 Stuart Little AB 9 2 35.00% 82 440 18.64% 2 623568 Clarence Sanderman AB 8 3 15.00% 26 440 5.91% 3 623567 Elaine Sanderman AB 7 3 7.50% 14 400 3.50% 4 622554 Harry Ekkel AB 5 5 25.00% 46 400 11.50% 5 623576			,		8					
4 623305 Wies Valckx AB 3 7 22.50% 57 400 14.25% 5 622749 Clarence Hoffman AB 3 7 25.00% 54 400 13.50% 6 623337 George Beutler AB 3 7 17.50% 39 400 9.75% MIXED - CLASS "F" 1 623537 Stuart Little AB 9 2 35.00% 82 440 18.64% 2 623568 Clarence Sanderman AB 8 3 15.00% 26 440 5.91% 3 623567 Elaine Sanderman AB 7 3 7.50% 14 400 3.50% 4 622554 Harry Ekkel AB 5 5 25.00% 46 400 11.50% 5 623576 Audrey Taks AB 2 8 10.00% 18 400 4.50%	3		Cliff Miller	AB	7	4				
5 622749 Clarence Hoffman AB 3 7 25.00% 54 400 13.50% 6 623337 George Beutler AB 3 7 17.50% 39 400 9.75% MIXED - CLASS "F" 1 623537 Stuart Little AB 9 2 35.00% 82 440 18.64% 2 623568 Clarence Sanderman AB 8 3 15.00% 26 440 5.91% 3 623567 Elaine Sanderman AB 7 3 7.50% 14 400 3.50% 4 622554 Harry Ekkel AB 5 5 25.00% 46 400 11.50% 5 623576 Audrey Taks AB 2 8 10.00% 18 400 4.50%				_						
6 623337 George Beutler AB 3 7 17.50% 39 400 9.75% MIXED - CLASS "F" 1 623537 Stuart Little AB 9 2 35.00% 82 440 18.64% 2 623568 Clarence Sanderman AB 8 3 15.00% 26 440 5.91% 3 623567 Elaine Sanderman AB 7 3 7.50% 14 400 3.50% 4 622554 Harry Ekkel AB 5 5 25.00% 46 400 11.50% 5 623576 Audrey Taks AB 2 8 10.00% 18 400 4.50%			Clarence Hoffman			7				
MIXED - CLASS "F" 1 623537 Stuart Little AB 9 2 35.00% 82 440 18.64% 2 623568 Clarence Sanderman AB 8 3 15.00% 26 440 5.91% 3 623567 Elaine Sanderman AB 7 3 7.50% 14 400 3.50% 4 622554 Harry Ekkel AB 5 5 25.00% 46 400 11.50% 5 623576 Audrey Taks AB 2 8 10.00% 18 400 4.50%										
1 623537 Stuart Little AB 9 2 35.00% 82 440 18.64% 2 623568 Clarence Sanderman AB 8 3 15.00% 26 440 5.91% 3 623567 Elaine Sanderman AB 7 3 7.50% 14 400 3.50% 4 622554 Harry Ekkel AB 5 5 25.00% 46 400 11.50% 5 623576 Audrey Taks AB 2 8 10.00% 18 400 4.50%				MIXEL	- CLAS.	S "F"				
2 623568 Clarence Sanderman AB 8 3 15.00% 26 440 5.91% 3 623567 Elaine Sanderman AB 7 3 7.50% 14 400 3.50% 4 622554 Harry Ekkel AB 5 5 25.00% 46 400 11.50% 5 623576 Audrey Taks AB 2 8 10.00% 18 400 4.50%	1	623537	Stuart Little	AB	9	2	35.00%	82	440	18.64%
3 623567 Elaine Sanderman AB 7 3 7.50% 14 400 3.50% 4 622554 Harry Ekkel AB 5 5 25.00% 46 400 11.50% 5 623576 Audrey Taks AB 2 8 10.00% 18 400 4.50%										
4 622554 Harry Ekkel AB 5 5 25.00% 46 400 11.50% 5 623576 Audrey Taks AB 2 8 10.00% 18 400 4.50%	_									
5 623576 Audrey Taks AB 2 8 10.00% 18 400 4.50%				1				1		
				+						
	6	623574	Cheyenne Yellowbird	AB	0	9	10.00%	7	360	1.94%

Fall Memorial Classic - Saturday September 6, 2014

SANCTIONED TOURNAMENT NUMBER - 62-14-023

<u>Place</u>	<u>Canstats</u>	<u>Player</u>	<u>Prov.</u> MIXE	<u>Won</u> D - CLA	<u>Lost</u> SS "A"	<u>H/G</u>	<u>Ringers</u>	<u>Shoes</u>	<u>Ringer%</u>
1	621309	Alvin Nanninga	AB	5	1	72.50%	158	240	65.83%
2	622623	Terry Steinke	AB	3	3	72.50%	150	240	62.50%
3	621064	Jane Cordingley	AB	2	4	75.00%	140	240	58.33%
4	622131	Lyle Olmstead	AB	2	4	72.50%	130	240	54.17%
•		, -	MIXE	D - CLA	SS "B"				
1	623389	Steve Moody	AB	4	0	64.00%	112	200	56.00%
2	622916	John Winfield	AB	3	1	56.00%	92	200	46.00%
3	622821	Irene Nanninga	AB	2	2	52.00%	89	200	44.50%
4	622879	Theresa LaForce	AB	1	3	54.00%	91	200	45.50%
5	623379	Bruce Grandel	AB	0	4	42.00%	65	200	32.50%
			MIXE	D - CLA	SS "C"				
1	621431	Jean Brousseau	AB	5	0	42.50%	71	200	35.50%
2	621685	Ivan Crerar	AB	3	2	60.00%	74	200	37.00%
3	623386	Sidney Aker	AB	3	2	32.50%	52	204	25.49%
4	622840	Mike Holley	AB	2	3	37.50%	57	200	28.50%
5	622878	Roger LaForce	AB	2	3	30.00%	56	204	27.45%
6	622771	Hilda Laarz	AB	0	5	35.00%	55	200	27.50%
	•		MIXE	D - CLA	SS "D"		•		
1	622577	Mary Holley	AB	5	1	35.00%	67	240	27.92%
2	621033	Dave Burrows	AB	4	2	47.50%	78	240	32.50%
3	630172	Dean Galandie	SK	3	2	32.50%	56	200	28.00%
4	622924	Alan Peers	AB	2	3	22.50%	38	200	19.00%
5	622915	Doris Winfield	AB	1	4	32.50%	46	200	23.00%
6	622480	David Kilbourn	AB	1	4	30.00%	44	200	22.00%
			MIXE	D - CLA	SS "E"				
1	623463	Leo Coninx	AB	5	0	42.50%	68	200	34.00%
2	623004	Doreen Peers	AB	3	2	32.50%	58	200	29.00%
3	622920	Eugene Domshy	AB	2	3	27.50%	44	200	22.00%
4	623426	George Lister	AB	2	3	22.50%	40	200	20.00%
5	623317	Rose Armes	AB	2	3	27.50%	35	200	17.50%
6	621062	Don Cookson	AB	1	4	32.50%	50	200	25.00%
•	!		MIXE	D - CLA	SS "F"		!		
1	622553	Cindy Ekkel	44	200	22.00%				
2	623531	Emvie Antonio	AB	3	2	25.00% 27.50%	39	200	19.50%
3	622449	Winnona Kilbourn	AB	3	2	20.00%	28	200	14.00%
4	623469	Steve Lockhart	AB	2	3	25.00%	39	200	19.50%
5	623439	Ray Prevost	AB	1	4	27.50%	39	200	19.50%
6	623578	Paul Aussant	AB	1	4	22.50%	24	200	12.00%
				D - CI A			1	•	

MIXED - CLASS "G"

Prov. Won Lost

H/G

7.50%

7.50%

Ringers

8

Shoes

Ringer%

3.33%

3.75%

Fall Memorial Classic - Saturday September 6, 2014

SANCTIONED TOURNAMENT NUMBER - 62-14-023

<u>Player</u>

1	623511	Alfred Hansen	AB	5	0	22.50%	38	200	19.00%
2	623496	Matt Coninx	AB	4	1	27.50%	44	208	21.15%
3	623508	Gail Aker	AB	2	3	20.00%	23	200	11.50%
4	623305	Wies Valckx	AB	2	3	22.50%	22	200	11.00%
5	623434	Gracie Sylvester	AB	1	4	15.00%	23	200	11.50%
6	621166	Hazel Heistad	AB	1	4	22.50%	20	208	9.62%
MIXED - CLASS "H"									
1	623378	Erna Dreger	AB	6	0	12.50%	21	240	8.75%
2	622554	Harry Ekkel	AB	3	3	15.00%	20	240	8.33%

43 ALBERTA PLAYERS

623574

630171 Dianne Galandie

Cheynne Yellowbird

Place Canstats



Alvin

SK

AB



240

240





Jean



Mary





Erna



Alfred

A lberta H orseshoe P itchers A ssociation Fall Memorial Classic - Sunday September 7, 2014

MIXED - CLASS "A"	<u>Place</u>	<u>Canstats</u>	<u>Player</u>	Prov.	<u>Won</u>	<u>Lost</u>	<u>H/G</u>	<u>Ringers</u>	<u>Shoes</u>	<u>Ringer%</u>					
Care				<u>MIXE</u>	D - CLA:	<u>SS "A"</u>									
2 622131 Lyle Olmstead	1	621309	Alvin Nanninaa	AR	5	1	72 50%	164	240	68 33%					
3 621064 fane Cordingley AB 3 3 70.00% 145 240 60.42% 4 622623 Terry Steinke AB 1 5 70.00% 141 240 58.75%															
MIXED - CLASS "C"			, v					1							
NIXED - CLASS "B"								1							
1 623389 Steve Moody AB 4 0 64.00% 130 240 54.17%		1 022020	1011y becime	112		J	7 0.00 70			50.7570					
2 622821 Irene Nanninga AB 3 1 56.00% 122 240 50.83% 3 622879 Theresa LaForce AB 2 2 52.00% 114 240 47.50% 4 623379 Bruce Grandel AB 1 3 54.00% 91 240 37.92%				<u>MIXE</u>	<u>D - CLA:</u>	<u>SS "B"</u>									
3 622879 Theresa LaForce AB 2 2 52.00% 114 240 47.50% 4 623379 Bruce Grandel AB 1 3 54.00% 91 240 37.92%	1	623389	Steve Moody	AB	4	0	64.00%	130	240	54.17%					
AB 1 3 54.00% 91 240 37.92% MIXED - CLASS "C"	2	622821	Irene Nanninga	AB	3	1	56.00%	122	240	50.83%					
MIXED - CLASS "C"	_	622879	Theresa LaForce	AB	2	2	52.00%	114	240	47.50%					
1 621685 Ivan Crerar AB 4 1 36.00% 81 250 32.40% 2 622771 Hilda Laarz AB 3 2 36.00% 70 250 28.00% 3 622577 Mary Holley AB 2 2 26.00% 40 200 20.00% 4 621414 Casey Vanderlinden AB 1 3 30.00% 53 200 26.50% 5 622878 Roger LaForce AB 1 3 34.00% 49 200 24.50%	4	623379	Bruce Grandel	AB	1	3	54.00%	91	240	37.92%					
2 622771 Hilda Laarz AB 3 2 36.00% 70 250 28.00% 3 622577 Mary Holley AB 2 2 26.00% 40 200 20.00% 4 621414 Casey Vanderlinden AB 1 3 30.00% 53 200 26.50% 5 622878 Roger LaForce AB 1 3 34.00% 49 200 24.50%				<u>MIXE</u>	<u>D - CLA.</u>	<u>SS "C"</u>									
2 622771 Hilda Laarz AB 3 2 36.00% 70 250 28.00% 3 622577 Mary Holley AB 2 2 26.00% 40 200 20.00% 4 621414 Casey Vanderlinden AB 1 3 30.00% 53 200 26.50% 5 622878 Roger LaForce AB 1 3 34.00% 49 200 24.50%	1														
A 621414 Casey Vanderlinden AB 1 3 30.00% 53 200 26.50%	-		Hilda Laarz					1		 					
S 622878 Roger LaForce AB 1 3 34.00% 49 200 24.50%	3	622577	Mary Holley	AB	2	2	26.00%	40	200	20.00%					
MIXED - CLASS "D"	4	621414	Casey Vanderlinden	AB	1	3	30.00%	53	200	26.50%					
1 630172 Dean Galandie SK 5 0 50.00% 76 200 38.00% 2 621033 Dave Burrows AB 4 1 42.50% 55 200 27.50% 3 622840 Mike Holley AB 3 2 27.27% 44 204 21.57% 4 622920 Eugene Domshy AB 2 3 40.00% 45 200 22.50% 5 622480 David Kilbourn AB 1 4 27.50% 39 200 19.50% 6 623426 George Lister AB 0 5 22.73% 34 204 16.67% MIXED - CLASS "E" 1 623463 Leo Coninx AB 5 1 42.50% 69 240 28.75% 2 621062 Don Cookson AB 4 2 35.00% 61 240 25.42% 3 623439 R	5	622878	Roger LaForce	AB	1	3	34.00%	49	200	24.50%					
2 621033 Dave Burrows AB 4 1 42.50% 55 200 27.50% 3 622840 Mike Holley AB 3 2 27.27% 44 204 21.57% 4 622920 Eugene Domshy AB 2 3 40.00% 45 200 22.50% 5 622480 David Kilbourn AB 1 4 27.50% 39 200 19.50% 6 623426 George Lister AB 0 5 22.73% 34 204 16.67% MIXED - CLASS "E" 1 623463 Leo Coninx AB 5 1 42.50% 69 240 28.75% 2 621062 Don Cookson AB 4 2 35.00% 61 240 25.42% 3 623439 Ray Prevost AB 2 3 22.50% 32 200 16.00% 4 622553 Cin				<u>MIXE</u>	D - CLAS	<u>SS "D"</u>				_					
2 621033 Dave Burrows AB 4 1 42.50% 55 200 27.50% 3 622840 Mike Holley AB 3 2 27.27% 44 204 21.57% 4 622920 Eugene Domshy AB 2 3 40.00% 45 200 22.50% 5 622480 David Kilbourn AB 1 4 27.50% 39 200 19.50% 6 623426 George Lister AB 0 5 22.73% 34 204 16.67% MIXED - CLASS "E" 1 623463 Leo Coninx AB 5 1 42.50% 69 240 28.75% 2 621062 Don Cookson AB 4 2 35.00% 61 240 25.42% 3 623439 Ray Prevost AB 2 3 22.50% 32 200 16.00% 4 622553 Cin	1	630172	Dean Galandie	SK	5	0	50.00%	76	200	38.00%					
3 622840 Mike Holley AB 3 2 27.27% 44 204 21.57% 4 622920 Eugene Domshy AB 2 3 40.00% 45 200 22.50% 5 622480 David Kilbourn AB 1 4 27.50% 39 200 19.50% 6 623426 George Lister AB 0 5 22.73% 34 204 16.67% MIXED - CLASS "E" 1 623463 Leo Coninx AB 5 1 42.50% 69 240 28.75% 2 621062 Don Cookson AB 4 2 35.00% 61 240 25.42% 3 623439 Ray Prevost AB 2 3 22.50% 32 200 16.00% 4 622553 Cindy Ekkel AB 2 3 27.50% 28 200 14.00% 5 622449 Winn															
4 622920 Eugene Domshy AB 2 3 40.00% 45 200 22.50% 5 622480 David Kilbourn AB 1 4 27.50% 39 200 19.50% 6 623426 George Lister AB 0 5 22.73% 34 204 16.67% MIXED - CLASS "E" 1 623463 Leo Coninx AB 5 1 42.50% 69 240 28.75% 2 621062 Don Cookson AB 4 2 35.00% 61 240 25.42% 3 623439 Ray Prevost AB 2 3 22.50% 32 200 16.00% 4 622553 Cindy Ekkel AB 2 3 27.50% 28 200 14.00% 5 622449 Winnona Kilbourn AB 2 3 15.00% 24 200 12.00% 6 623469 <td< td=""><td>-</td><td></td><td></td><td></td><td></td><td></td><td></td><td></td><td></td><td></td></td<>	-														
5 622480 David Kilbourn AB 1 4 27.50% 39 200 19.50% 6 623426 George Lister AB 0 5 22.73% 34 204 16.67% MIXED - CLASS "E" 1 623463 Leo Coninx AB 5 1 42.50% 69 240 28.75% 2 621062 Don Cookson AB 4 2 35.00% 61 240 25.42% 3 623439 Ray Prevost AB 2 3 22.50% 32 200 16.00% 4 622553 Cindy Ekkel AB 2 3 27.50% 28 200 14.00% 5 622449 Winnona Kilbourn AB 2 3 15.00% 24 200 12.00% 6 623469 Steve Lockhart AB 1 4 25.00% 35 200 17.50% MIXED - CLASS "F" 1 623531 Emvie Antonio AB 3 2 24.00% </td <td>4</td> <td>622920</td> <td>•</td> <td>AB</td> <td>2</td> <td>3</td> <td></td> <td>45</td> <td>200</td> <td></td>	4	622920	•	AB	2	3		45	200						
MIXED - CLASS "E"	5	622480	<u> </u>	AB	1	4	27.50%	39	200	19.50%					
1 623463 Leo Coninx AB 5 1 42.50% 69 240 28.75% 2 621062 Don Cookson AB 4 2 35.00% 61 240 25.42% 3 623439 Ray Prevost AB 2 3 22.50% 32 200 16.00% 4 622553 Cindy Ekkel AB 2 3 27.50% 28 200 14.00% 5 622449 Winnona Kilbourn AB 2 3 15.00% 24 200 12.00% 6 623469 Steve Lockhart AB 1 4 25.00% 35 200 17.50% MIXED - CLASS "F" 1 623305 Wies Valckx AB 4 1 26.00% 35 200 17.50% 2 623531 Emvie Antonio AB 3 2 24.00% 46 200 23.00% 3 623496 M	6	623426	George Lister	AB	0	5	22.73%	34	204	16.67%					
2 621062 Don Cookson AB 4 2 35.00% 61 240 25.42% 3 623439 Ray Prevost AB 2 3 22.50% 32 200 16.00% 4 622553 Cindy Ekkel AB 2 3 27.50% 28 200 14.00% 5 622449 Winnona Kilbourn AB 2 3 15.00% 24 200 12.00% 6 623469 Steve Lockhart AB 1 4 25.00% 35 200 17.50% MIXED - CLASS "F" MIXED - CLASS "F" MIXED - CLASS "F" 2 623531 Emvie Antonio AB 3 2 24.00% 46 200 23.00% 3 623496 Matt Coninx AB 2 2 30.00% 38 200 19.00% 4 623511 Alfred Hansen AB 2 2 14.00% 22 200 11.00%				MIXE	D - CLA.	SS "E"									
2 621062 Don Cookson AB 4 2 35.00% 61 240 25.42% 3 623439 Ray Prevost AB 2 3 22.50% 32 200 16.00% 4 622553 Cindy Ekkel AB 2 3 27.50% 28 200 14.00% 5 622449 Winnona Kilbourn AB 2 3 15.00% 24 200 12.00% 6 623469 Steve Lockhart AB 1 4 25.00% 35 200 17.50% MIXED - CLASS "F" MIXED - CLASS "F" MIXED - CLASS "F" 2 26.23531 Emvie Antonio AB 3 2 24.00% 35 200 17.50% 2 623531 Emvie Antonio AB 3 2 24.00% 46 200 23.00% 3 623496 Matt Coninx AB 2 2 30.00% 38 200 19.00%	1	623463	Leo Coninx	AB	5	1	42.50%	69	240	28.75%					
3 623439 Ray Prevost AB 2 3 22.50% 32 200 16.00% 4 622553 Cindy Ekkel AB 2 3 27.50% 28 200 14.00% 5 622449 Winnona Kilbourn AB 2 3 15.00% 24 200 12.00% 6 623469 Steve Lockhart AB 1 4 25.00% 35 200 17.50% MIXED - CLASS "F" 1 623305 Wies Valckx AB 4 1 26.00% 35 200 17.50% 2 623531 Emvie Antonio AB 3 2 24.00% 46 200 23.00% 3 623496 Matt Coninx AB 2 2 30.00% 38 200 19.00% 4 623511 Alfred Hansen AB 2 2 14.00% 22 200 11.00%								1							
4 622553 Cindy Ekkel AB 2 3 27.50% 28 200 14.00% 5 622449 Winnona Kilbourn AB 2 3 15.00% 24 200 12.00% 6 623469 Steve Lockhart AB 1 4 25.00% 35 200 17.50% MIXED - CLASS "F" 1 623305 Wies Valckx AB 4 1 26.00% 35 200 17.50% 2 623531 Emvie Antonio AB 3 2 24.00% 46 200 23.00% 3 623496 Matt Coninx AB 2 2 30.00% 38 200 19.00% 4 623511 Alfred Hansen AB 2 2 14.00% 22 200 11.00%										 					
5 622449 Winnona Kilbourn AB 2 3 15.00% 24 200 12.00% 6 623469 Steve Lockhart AB 1 4 25.00% 35 200 17.50% MIXED - CLASS "F" 1 623305 Wies Valckx AB 4 1 26.00% 35 200 17.50% 2 623531 Emvie Antonio AB 3 2 24.00% 46 200 23.00% 3 623496 Matt Coninx AB 2 2 30.00% 38 200 19.00% 4 623511 Alfred Hansen AB 2 2 14.00% 22 200 11.00%	-		·	!				1							
MIXED - CLASS "F" 1 623305 Wies Valckx AB 4 1 26.00% 35 200 17.50% 2 623531 Emvie Antonio AB 3 2 24.00% 46 200 23.00% 3 623496 Matt Coninx AB 2 2 30.00% 38 200 19.00% 4 623511 Alfred Hansen AB 2 2 14.00% 22 200 11.00%	5		Winnona Kilbourn	AB	2			24	200						
1 623305 Wies Valckx AB 4 1 26.00% 35 200 17.50% 2 623531 Emvie Antonio AB 3 2 24.00% 46 200 23.00% 3 623496 Matt Coninx AB 2 2 30.00% 38 200 19.00% 4 623511 Alfred Hansen AB 2 2 14.00% 22 200 11.00%	6	623469	Steve Lockhart	AB	1	4	25.00%	35	200	17.50%					
2 623531 Emvie Antonio AB 3 2 24.00% 46 200 23.00% 3 623496 Matt Coninx AB 2 2 30.00% 38 200 19.00% 4 623511 Alfred Hansen AB 2 2 14.00% 22 200 11.00%				MIXE	D - CLA.	SS "F"									
2 623531 Emvie Antonio AB 3 2 24.00% 46 200 23.00% 3 623496 Matt Coninx AB 2 2 30.00% 38 200 19.00% 4 623511 Alfred Hansen AB 2 2 14.00% 22 200 11.00%	1	623305	Wies Valckx	AB	4	1	26.00%	35	200	17.50%					
3 623496 Matt Coninx AB 2 2 30.00% 38 200 19.00% 4 623511 Alfred Hansen AB 2 2 14.00% 22 200 11.00%				AB				1		 					
	3		Matt Coninx	AB	2			1							
5 623578 Paul Aussant AB 0 4 14.00% 20 200 10.00%	4	623511	Alfred Hansen	AB	2	2	14.00%	22	200	11.00%					
	5	623578	Paul Aussant	AB	0	4	14.00%	20	200	10.00%					

A Iberta H orseshoe P itchers A ssociation Fall Memorial Classic - Sunday September 7, 2014

SANCTIONED TOURNAMENT NUMBER - 62-14-024

<u>Place</u> <u>Canstats</u>	<u>Player</u>	<u>Prov. Won Lost</u>	<u>H/G</u>	<u>Ringers</u>	<u>Shoes</u>	<u>Ringer%</u>
		MIXED - CLASS "G"				

1	623378	Erna Dreger	AB	6	0	17.50%	23	240	9.58%
2	622554	Harry Ekkel	AB	3	3	12.50%	15	240	6.25%
3	630171	Dianne Galandie	SK	2	4	12.50%	11	240	4.58%
4	623574	Cheyenne Yellowbird	AB	1	5	7.50%	7	240	2.92%

34 ALBERTA PLAYERS







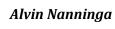








Winner of the Don Griffith Memorial -Highest Average Elders







Winner of the Elmer Schmidt Memorial -Most Improved for Tournament

Dean Galandie

CALGARY WINTER - OCT. 26, 2013

		MIXED - CLA	ASS "A"						MIXED - CL	ASS "B"			
1	Lyle Olmstead	AB	67.50%	149	240	62.08%	1	Scotty Miller (40')	AB	52.50%	86	200	43.00%
2	Jane Cordingley	AB	67.50%	135	240	56.25%	2	Ivan Crerar (40')	AB	37.50%	66	200	33.00%
3	Egon Sandau	AB	67.50%	142	240	59.17%	3	Tony Veldkamp	AB	40.00%	64	200	32.00%
		MIXED - CLA	ASS "C"						MIXED - CL	ASS "D"			
1	Jean Brousseau	AB	50.00%	79	200	39.50%	1	Sidney Aker (40')	AB	37.50%	<i>57</i>	200	28.50%
2	Ken Gemmel	AB	52.50%	81	200	40.50%	2	Bonnie Clemmensen	AB	27.50%	47	208	22.60%
3	Hilda Laarz	AB	42.50%	<i>52</i>	200	26.00%	3	Bob Craswell	AB	42.50%	60	208	28.85%
		MIXED - CLA	ASS "E"						MIXED - CL	ASS "F"			
1	Mary Holley	AB	25.00%	55	240	22.92%	1	Rose Armes	AB	25.00%	46	240	19.17%
2	David Kilbourn (40')	AB	30.00%	<i>56</i>	248	22.58%	2	Eugene Domshy	AB	25.00%	44	240	18.33%
3	George Lister (40')	AB	27.08%	48	208	23.08%	3	Linda Skiehar	AB	25.00%	38	240	15.83%
		MIXED - CLA	ASS "G"										
1	Marion Wilson	AB	17.50%	30	240	12.50%							
2	Peter Skiehar	AB	20.00%	28	240	11.67%							
3	Lorraine Vivian	AB	10.00%	12	240	5.00%							

CALGARY WINTER - FEB. 15, 2014

		MIXED - CLA	ASS "A"						MIXED - CL	ASS "B"			
1	Steve Moody (40')	AB	57.50%	118	240	49.17%	1	Tony Veldkamp	AB	52.50%	104	240	43.33%
2	Jane Cordingley	AB	<i>57.50%</i>	119	240	49.58%	2	Vern Lynde	AB	50.00%	92	240	38.33%
3	Egon Sandau	AB	60.00%	105	240	43.75%	3	Ivan Crerar (40')	AB	42.50%	<i>78</i>	240	32.50%
		MIXED - CL	ASS "C"						MIXED - CLA	ASS "D"			
1	Doreen Peers	AB	32.50%	37	160	23.13%	1	George Lister	AB	30.00%	48	200	24.00%
2	Mary Holley	AB	27.50%	34	160	21.25%	2	Winnona Kilbourn	AB	24.50%	42	200	21.00%
3	Sidney Aker (40')	AB	25.00%	33	160	20.63%	3	Bonnie Clemmensen	AB	25.00%	40	200	20.00%
		MIXED - CL	ASS "E"						MIXED - CL	ASS "F"			
1	Leo Connix	AB	27.50%	40	210	19.05%	1	Gail Aker	AB	20.00%	32	240	13.33%
2	Steve Lockhart (40')	AB	27.50%	38	202	18.81%	2	Marion Wilson	AB	20.00%	31	244	12.70%
3	Nick Kontros	AB	15.00%	18	162	11.11%	3	Emvie Antonio	AB	22.50%	24	240	10.00%

CALGARY WINTER - MAR. 15, 2014

		40' MENS - C	LASS A						40' MENS - 0	CLASS B			
1	Ivan Crerar	AB	40.00%	86	240	35.83%	1	Sidney Aker	AB	35.00%	59	240	24.58%
2	Bruce Grandel	AB	35.00%	70	240	29.17%	2	David Kilbourn	AB	30.00%	50	240	20.83%
3	Ray Madu	AB	40.00%	72	240	30.00%	3	George Lister	AB	20.00%	33	240	13.75%
		MIXED - CLA	ASS "A"						MIXED - CLA	ASS "B"			
1	Jane Cordingley	AB	75.00%	149	240	62.08%	1	Bonnie Clemmensen	AB	37.50%	52	200	26.00%
2	Steve Moody (40')	AB	55.00%	94	240	39.17%	2	Darlene Bowman	ON	42.50%	67	200	33.50%
3	Egon Sandau	AB	55.00%	98	240	40.83%	3	Tony Veldkamp	AB	42.50%	65	200	32.50%
		MIXED - CLA	ASS "C"						MIXED - CLA	ASS "D"			
1	Dennis McBee	AB	35.00%	55	240	22.92%	1	Wies Valckx	AB	20.00%	28	202	13.86%
2	Rose Armes	AB	30.00%	56	240	23.33%	2	Eugene Domshy	AB	20.00%	26	202	12.87%
3	Linda Skiehar	AB	35.00%	55	240	22.92%	3	Marion Wilson	AB	20.00%	29	200	14.50%
		MIXED - CLA	ASS "E"										
1	Emvie Antonio	AB	17.50%	30	240	12.50%							
2	Gracie Sylvester	AB	12.50%	21	240	8.75%							
3	Erna Dreger	AB	12.50%	19	240	7.92%							

CALGARY WINTER - APR. 19, 2014

		MIXED - CLA	ASS "A"						MIXED - CLA	ASS "B"			
1	Jane Cordingley	AB	70.00%	122	200	61.00%	1	Irene Nanninga	AB	47.50%	88	240	36.67%
2	Lyle Olmstead	AB	68.00%	119	200	59.50%	2	JohnWinfield	AB	40.00%	86	240	35.83%
3	Alvin Nanninga	AB	70.00%	128	200	64.00%	3	Scotty Miller	AB	37.50%	72	240	30.00%
		MIXED - CLA	ASS "C"						MIXED - CLA	ASS "D"			
1	Jean Brousseau	AB	42.50%	<i>75</i>	200	37.50%	1	Rose Armes	AB	35.00%	46	200	23.00%
2	Ivan Crerar	AB	50.00%	69	200	34.50%	2	George Lister	AB	32.50%	49	200	24.50%
3	Doreen Peers	AB	32.50%	51	200	25.50%	3	Leo Connix	AB	27.50%	38	200	19.00%
		MIXED - CLA	ASS "E"										
1	Wies Valckx	AB	17.50%	30	200	15.00%							
2	Marion Wilson	AB	20.00%	24	200	12.00%							
3	Emvie Antonio	AB	15.00%	22	200	11.00%							

CALGARY OPEN- MAY 17, 2014

		MIXED - CLA	ASS "A"						MIXED - CL	ASS "B"			
1	Alvin Nanninga	AB	74.00%	169	<i>250</i>	67.60%	1	Irene Nanninga	AB	47.50%	83	240	34.58%
2	Jane Cordingley	AB	66.00%	177	300	59.00%	2	Doris Winfield	AB	30.00%	55	240	22.92%
3	Lyle Olmstead	AB	64.00%	143	<i>250</i>	<i>57.20%</i>	3	Doreen Peers	AB	30.00%	49	240	20.42%
		MIXED - CLA	ASS "C"						MIXED - CL	ASS "D"			
1	Margaret Grahn	AB	22.00%	37	150	24.67%	1	Wies Valckx	AB	16.00%	18	200	9.00%
2	Alice Schmidt	AB	28.00%	33	200	16.50%	2	Erna Dreger	AB	14.00%	14	200	7.00%
3	Mary Holley	AB	24.00%	36	200	18.00%	3	Gail Aker	AB	12.00%	18	200	9.00%
		40' MENS - C	LASS A						40' MENS - 0	CLASS B			
1	Steve Moody	AB	50.00%	100	240	41.67%	1	Ray Madu	AB	34.00%	61	200	30.50%
2	Scotty Miller	AB	42.50%	<i>67</i>	240	27.92%	2	Sidney Aker	AB	24.14%	48	208	23.08%
3	Bruce Grandel	AB	42.50%	74	240	30.83%	3	Louis Brousseau	AB	28.00%	41	200	20.50%
		40' MENS - C	CLASS C										
1	David Kilbourn	AB	30.00%	48	200	24.00%							
2	George Lister	AB	34.00%	47	200	23.50%							
3	Ray Prevost	AB	24.00%	42	200	21.00%							

CALGARY OPEN - MAY 18, 2014

		MIXED - CLA	ASS "A"						MIXED - CL	ASS "B"			
1	Alvin Nanninga	AB	72.00%	140	200	70.00%	1	Winnona Kilbourn	AB	26.00%	38	200	19.00%
2	Lyle Olmstead	AB	64.00%	119	200	59.50%	2	Mary Holley	AB	20.00%	28	200	14.00%
3	Terry Steinke	AB	62.00%	115	200	<i>57.50%</i>	3	Wies Valckx	AB	18.00%	28	200	14.00%
		MIXED - CL	ASS "C"						40' MENS - 0	CLASS A			
1	Emvie Antonio	AB	36.67%	35	150	23.33%	1	Steve Moody	AB	60.00%	121	240	50.42%
2	Gracie Sylvester	AB	30.00%	20	150	13.33%	2	Irene Nanninga (W)	AB	45.00%	83	240	34.58%
3	Gail Aker	AB	16.67%	15	150	10.00%	3	Scotty Miller	AB	37.50%	70	240	29.17%
		40' MENS - 0	CLASS B						40' MENS - 0	CLASS C			
1	Ray Madu	AB	48.00%	71	200	35.50%	1	George Lister	AB	28.00%	40	200	20.00%
2	David Kilbourn	AB	28.00%	44	208	21.15%	2	Steve Lockhart	AB	30.00%	35	200	17.50%
3	Mike Holley	AB	24.00%	41	200	20.50%	3	William Stevenson	AB	24.00%	33	200	16.50%

OUT WEST 2000 - MAY 24, 2014

		MIXED - CLA	ASS "A"						MIXED - CL	ASS "B"			
1	Lyle Olmstead	AB	74.00%	123	200	61.50%	1	Charley Whatley	AB	54.00%	98	200	49.00%
2	Myrna Kissick	AB	42.00%	<i>78</i>	200	39.00%	2	Bruce Grandel	AB	46.00%	<i>75</i>	200	37.50%
3	Egon Sandau	AB	54.00%	<i>87</i>	200	43.50%	3	Jean Brousseau	AB	34.00%	54	200	27.00%
		MIXED - CLA	ASS "C"						MIXED - CL	ASS "D"			
1	Doris Winfield	AB	35.00%	63	240	26.25%	1	Noel Peterson	AB	24.00%	33	200	16.50%
2	Mary Holley	AB	42.50%	<i>56</i>	240	23.33%	2	Gordon Befus	AB	34.00%	46	200	23.00%
3	Alice Schmidt	AB	27.50%	46	240	19.17%	3	David Kilbourn (40')	AB	32.00%	44	200	22.00%
		MIXED - CLA	ASS "E"										
1	Con Taks	AB	17.50%	38	280	13.57%							
2	Cliff Miller (40')	AB	30.00%	39	240	16.25%							
3	Joan Miller	AB	15.00%	27	240	11.25%							

RED DEER - JUNE 7, 2014

		MIXED - CLA	ASS "A"						MIXED - CLA	ASS "B"			
1	Lyle Olmstead	AB	66.00%	125	200	62.50%	1	Theresa LaForce	AB	60.00%	111	240	46.25%
2	Alvin Nanninga	AB	70.00%	129	200	64.50%	2	Roy Spelrem	AB	55.00%	109	240	45.42%
3	Jane Cordingley	AB	70.00%	123	200	61.50%	3	Fred Broska	AB	62.50%	103	240	42.92%
		MIXED - CLA	ASS "C"						MIXED - CLA	ASS "D"			
1	Dick Foster	AB	42.00%	90	300	30.00%	1	Alice Schmidt	AB	28.00%	54	250	21.60%
2	Paul Degagne	AB	40.00%	84	<i>250</i>	33.60%	2	Cindy Ekkel	AB	24.00%	40	250	16.00%
3	Mary Holley	AB	26.00%	44	<i>250</i>	17.60%	3	Winnona Kilbourn	AB	22.00%	33	200	16.50%
		MIXED - CLA	ASS "E"						40' MENS - 0	LASS A			
1	Joan Miller	AB	18.00%	31	204	15.20%	1	Bruce Grandel	AB	44.00%	90	250	36.00%
2	Kay Born	AB	32.00%	39	200	19.50%	2	Dave Burrows	AB	34.00%	69	250	27.60%
3	Stu Little	AB	10.00%	10	200	5.00%	3	Ivan Crerar	AB	36.00%	51	200	25.50%
		40' MENS - C	CLASS B										
	Steve Lockhart	AB	32.00%	47	200	23.50%							
	Ray Prevost	AB	32.00%	<i>37</i>	200	18.50%							
	Mike Holley	AB	22.00%	31	200	15.50%							

LOUGHEED - JUNE 14, 2014

		MIXED - CLASS "A"						MIXED - CLASS "B"			
1	Bill Hinds	AB	108	200	54.00%	1	Cindy Ekkel	AB	43	240	17.92%
2	Fred Broska	AB	88	200	44.00%	2	Winnona Kilbourn	AB	45	240	18.75%
3	Hugh Derraugh	AB	42	200	21.00%	3	Arnie Meyers	AB	45	240	18.75%
		MIXED - CLASS "C"						MIXED - CLASS "D"			
1	Marlene Twerdoclib	AB	12	160	7.50%	1	Ray Madu	AB	71	248	28.63%
2	Dave Twerdoclib	AB	4	160	2.50%	2	Steve Moody	AB	114	248	45.97%
3	Harry Ekkel	AB	5	160	3.13%	3	Dave Kilbourn	AB	45	240	18.75%

WANHAM - JUNE 14, 2014

	MIXED - CLA	ASS "A"						MIXED - CL	ASS "B"			
1 Terry Steinke	AB	62.00%	156	290	53.79%	1	Caron James	ВС	34.00%	43	200	21.50%
2 Arnold Ladwig	AB	52.00%	103	290	35.52%	2	Ray Prevost	AB	26.00%	29	200	14.50%
3					#DIV/0!	3	Terry Pocock	ВС	16.00%	31	200	15.50%
	MIXED - CLA	ASS "C"						JUNIO	RS			
1 Nancy Voth	AB	25.00%	34	200	17.00%	1	Ben Richards	AB	20.00%	11	140	7.86%
2 Bob Hamilton	AB	27.50%	35	200	17.50%	2	Cayle Cuthburtson	AB	15.00%	9	140	6.43%
3 Ed Ashton	AB	20.00%	28	200	14.00%	3	Jordan Bridge	AB	10.00%	7	140	5.00%
	Winner of the Buck Be	entley Memoi	rial Tro	phy for n	nost doubles pi	tched	in the singles tournament w	vas Terry Steinke	with 41 dou	bles		

BROOKS - JUNE 21, 2014

		MIXED - CLA	ASS "A"						MIXED - CL	ASS "B"			
1	Jane Cordingley	AB	67.50%	125	240	52.08%	1	Ivan Crerar	AB	37.50%	<i>57</i>	200	28.50%
2	Lyle Olmstead	AB	65.00%	128	240	53.33%	2	Doug Sherk	AB	37.50%	60	200	30.00%
3	Don Courville	AB	<i>57.50%</i>	107	240	44.58%	3	Vern Koenig	AB	25.00%	45	200	22.50%
		MIXED - CLA	ASS "C"										
1	Joe Timko	AB	20.00%	36	240	15.00%							
2	Wies Valckx	AB	22.50%	30	240	12.50%							
3	Gabe Prohaska	AB	25.00%	27	240	11.25%							

COCHRANE - JULY 5, 2014

		MIXED - CLA	ASS "A"						MIXED - CLA	ASS "B"			
1	Alvin Nanninga	AB	72.50%	152	240	63.33%	1	Irene Nanninga	AB	44.00%	82	200	41.00%
2	Jane Cordingley	AB	70.00%	163	240	67.92%	2	Don Courville	AB	46.00%	83	204	40.69%
3	Lyle Olmstead	AB	62.50%	140	240	58.33%	3	Bruce Grandel	AB	42.00%	72	200	36.00%
		MIXED - CL	ASS "C"						MIXED - CLA	ASS "D"			
1	Donna Tomecek	AB	37.50%	74	240	30.83%	1	David Kilbourn	AB	32.50%	61	240	25.42%
2	Walter Wiggins	AB	40.00%	<i>78</i>	240	32.50%	2	Mary Holley	AB	32.50%	63	240	26.25%
3	Winnona Kilbourn	AB	32.50%	<i>57</i>	240	23.75%	3	Hazel Heistad	AB	32.50%	43	240	17.92%
		MIXED - CLA	ASS "E"						MIXED - CLA	ASS "F"			
1	Mike Holley	AB	35.00%	70	240	29.17%	1	Linda Sparks	AB	27.50%	36	240	15.00%
2	Wies Valckx	AB	32.50%	44	240	18.33%	2	Joan Miller'	AB	20.00%	34	240	14.17%
3	Cliff Miller	AB	22.50%	<i>37</i>	240	15.42%	3	Alfred Hansen	AB	25.00%	41	240	17.08%

WETASKIWIN - JULY 12, 2014

		MIXED - CL	ASS "A"						MIXED - CLA	ASS "B"			
1	Steve Moody	AB	54.00%	116	250	46.40%	1	John Winfield	AB	67.50%	100	200	50.00%
2	Egon Sandau	AB	64.00%	127	250	50.80%	2	Fred Broska	AB	40.00%	66	200	33.00%
3	Myrna Kissick	AB	54.00%	<i>75</i>	200	37.50%	3	Harry Kostiuk	AB	42.50%	<i>56</i>	200	28.00%
		MIXED - CL	ASS "C"						MIXED - CLA	ASS "D"			
1	Hilda Laarz	AB	37.50%	73	280	26.07%	1	Hugh Derraugh	AB	30.00%	46	200	23.00%
2	Dick Foster	AB	42.50%	84	240	35.00%	2	David Kilbourn	AB	32.50%	33	200	16.50%
3	Kevin Cuthbert	AB	40.00%	65	240	27.08%	3	Winnona Kilbourn	AB	25.00%	37	200	18.50%
		MIXED - CL	ASS "E"						MIXED - CL	ASS "F"			
1	Joan Miller	AB	37.50%	47	200	23.50%	1	Janice Drader	AB	17.50%	32	240	13.33%
2	Don Cookson	AB	40.00%	51	200	25.50%	2	Clarence Hoffman	AB	15.00%	20	240	8.33%
3	Darcy Wiltse	AB	32.50%	49	200	24.50%	3	Maraaret Raaber	AB	10.00%	13	240	5.42%

WETASKIWIN - JULY 13, 2014

		MIXED - CLA	ASS "A"						MIXED - CL	ASS "B"			
1	Alvin Nanniga	AB	74.00%	140	200	70.00%	1	Irene Nanninga	AB	45.00%	64	160	40.00%
2	Steve Moody	AB	52.00%	94	200	47.00%	2	Harry Kostiuk	AB	32.50%	54	200	27.00%
							3	Dick Foster	AB	27.50%	46	200	23.00%
		MIXED - CLA	ASS "C"						MEN'S - CLA	ASS "B"			
1	Joan Miller	AB	30.00%	48	244	19.67%	1	Louis Brousseau	AB	37.50%	64	240	26.67%
2	Emvie Antonio	AB	25.00%	39	240	16.25%	2	David Kilbourn	AB	25.00%	55	284	19.37%
3	Wies Valckx	AB	20.00%	36	240	15.00%	3	Darcy Wiltse	AB	32.50%	52	244	21.31%

PONOKA - JULY 19, 2014

		MIXED - CLA	ASS "A"						MIXED - CLA	ASS "B"			
1	Lyle Olmstead	AB	70.00%	148	240	61.67%	1	Paul Degagne	AB	46.00%	80	200	40.00%
2	Mryna Kissick	AB	67.50%	132	240	55.00%	2	Dick Foster	AB	42.00%	82	<i>250</i>	32.80%
3	Egon Sandau	AB	60.00%	122	240	50.83%	3	Noel Peterson	AB	34.00%	48	200	24.00%
	MIXED - CLASS "C"							MIXED - CLASS "D"					
1	Alice Schmidt	AB	34.00%	55	200	27.50%	1	Don Cookson	AB	35.00%	51	240	21.25%
2	Cindy Ekkel	AB	26.00%	42	200	21.00%	2	Joan Miller	AB	25.00%	55	284	19.37%
3	Ben Fecho	AB	26.00%	47	200	23.50%	3	Janice Drader	AB	30.00%	43	244	17.62%
		MEN'S - CLA	ASS "A"						SENIOR 30'	- CLASS "A"			
1	Darcy Wiltse	AB	32.00%	52	204	25.49%		Bill Hinds	AB	57.50%	123	240	
2	David Kilbourn	AB	32.00%	54	200	27.00%		Roy Spelrem	AB	62.50%	126	240	
3	Ray Prevost	AB	28.00%	45	204	22.06%		Charlie Whatley	AB	52.50%	99	240	

BENTLEY - AUG. 9, 2014

		MIXED - CLA	ASS "A"						MIXED - CL	ASS "B"			
1	Fred Broska	AB	67.50%	127	240	52.92%	1	Paul Degagne	AB	50.00%	75	200	37.50%
2	Tammy Christensen	SK	67.50%	113	240	47.08%	2	Noel Peterson	AB	40.00%	52	200	26.00%
3	Myrna Kissick	AB	50.00%	91	240	37.92%	3	Ray Prevost	AB	30.00%	48	200	24.00%
		MIXED - CLA	ASS "C"						MIXED - CL	ASS "D"			
1	Cindy Ekkel	AB	24.00%	35	200	17.50%	1	Stuart Little	AB	30.00%	44	200	22.00%
2	George Beutler	AB	10.00%	<i>17</i>	200	8.50%	2	Con Taks	AB	24.00%	35	200	17.50%
3	Hazel Heistad	AB	10.00%	13	200	6.50%	3	Clarence Hoffman	AB	22.00%	32	200	16.00%
	MIXED - CLASS "E"						PEE WEE						
1	Ester Hoerle	AB	8.00%	14	250	5.60%	1	Brayden Christensen	SK	14.00%	15	150	10.00%
2	Elaine Sanderman	AB	6.00%	9	<i>250</i>	3.60%	2	Troy Mantai	AB	10.00%	5	150	3.33%
3	Harry Ekkel	AB	14.00%	15	200	7.50%	3	Jase Nelson	AB	4.00%	6	150	4.00%

INNISFAIL - AUG. 30, 2014

		MIXED - CLA	ASS "A"						MIXED - CLA	ASS "B"			
1	ALVIN NANNINGA	AB	77.50%	163	240	67.92%	1	CHARLEY WHATLEY	AB	60.00%	101	200	50.50%
2	LYLE OLMSTEAD	AB	75.00%	158	240	65.83%	2	THERESA LAFORCE	AB	56.00%	<i>78</i>	200	39.00%
3	JANE CORDINGLEY	AB	77.50%	152	240	63.33%	3	IRENE NANNINGA	AB	44.00%	83	200	41.50%
		MIXED - CLA	ASS "C"						MIXED - CL	ASS "D"			
1	DICK FOSTER	AB	40.00%	64	240	26.67%	1	WILLIAM STEVENSON	AB	47.50%	73	240	30.42%
2	MARY HOLLEY	AB	40.00%	<i>75</i>	240	31.25%	2	DON COOKSON	AB	27.50%	50	240	20.83%
3	SIDNEY AKER	AB	32.50%	51	200	25.50%	3	DAVE KILBOURN	AB	30.00%	62	240	25.83%
		MIXED - CLA	ASS "E"						MIXED - CL	ASS "F"			
1	CON TAKS	AB	37.50%	60	240	25.00%	1	STEPHANIE GRUTTER	AB	35.00%	<i>57</i>	240	23.75%
2	ARNIE MEYER	AB	35.00%	53	280	18.93%	2	MATT CONINX	AB	25.00%	44	240	18.33%
3	STUART LITTLE	AB	27.50%	42	240	<i>17.50%</i>	3	ESTHER HOERLE	AB	42.50%	35	240	14.58%
		NOVICE / PI	EE WEE										
1	AUDREY TAKS	AB	10.00%	8	240	3.33%							
2	DIANNE PEARCE	AB	17.50%	12	240	5.00%							
3	KADE NELSON (PW)	AB	7.50%	6	240	2.50%							

IF YOU WISH TO SEE FULL RESULTS, PLEASE VISIT OUR WEBPAGE http://abhorseshoepitchers.com/





A.H.P.A. MEMBERSHIP APPLICATION FORM

Associate	ed Club	Membership Year: 2015 New / Renewal							
to the Mem			This form must be completed and returned season, (January 1 st) in order to satisfy						
Mail To:	A.H.P.A. Memberships c/o: David or Winnona Kilbourn 9 Janko Close Red Deer, AB T4P 3X1	for informa David or W Phone: E-mail	innona at:						
Name:			AHPA Card# 62						
Address:		City:	Postal Code:						
Phone:	e-mail:								
By providir	ng your e-mail you are giving AHPA 1	permission to se	end e-mails regarding the AHPA.						
Would you	like to receive your newsletter by e-n	nail instead of r	nail? Yes No						
PLEASE C DIVISION	CIRCLE ONE 40' MEN ONLY: JUNIOR	30' MEN PEE WEE	WOMEN NON-PLAYER						
No. 310 510 62 63	LAYERS: \$15.00 ON-PLAYERS: \$5.00 JNIORS / PEE WEE: \$5.00 AMILY: (6-17 at same address) \$35.0 SSOCIATES: (6-17) \$1.00 IFE MEMBERS: (80+) \$5.00	0							
DATE OF	BIRTH: Day: I	Month:	Year:						
RINGER %	6: (if new player)9	% FEES ENC	LOSED \$						
discharge <u>T</u> afore menti actions, dar	The Alberta Horseshoe Pitchers Associoned organization, and all fellow part	iation, all Officicipants of this consequence o	es, I hereby waive, release and forever ers, Employees, Agents and Servants of the event, for any and all actions, causes of f participating in any Alberta Horseshoe						
SIGNATUI	RE:	DATE: _							